REVIEW

Open Access



European Headache Federation (EHF) critical reappraisal and meta-analysis of oral drugs in migraine prevention – part 3: topiramate

Bianca Raffaelli^{1,2†}, David García-Azorín^{3†}, Deirdre M. Boucherie^{4†}, Faisal Mohammad Amin^{5,6}, Christina I. Deligianni⁷, Raquel Gil-Gouveia^{8,9}, Sarah Kirsh¹⁰, Christian Lampl^{11,12}, Simona Sacco¹³, Derya Uluduz¹⁴, Jan Versijpt¹⁵, Antoinette MaassenVanDenBrink^{4†}, Dena Zeraatkar^{10†}, Margarita Sanchez-del-Rio^{16†} and Uwe Reuter^{1,17*†}

Abstract

Objective Topiramate is a repurposed first-line treatment for migraine prophylaxis. The aim of this systematic review and meta-analysis is to critically re-appraise the existing evidence supporting the efficacy and tolerability of topiramate.

Methods A systematic search in MEDLINE, EMBASE, Cochrane CENTRAL, and ClinicalTrials.gov was performed for trials of pharmacological treatment in migraine prophylaxis as of August 13, 2022, following the Preferred Reporting Items for Systematic Reviews (PRISMA). Randomized controlled trials in adult patients that used topiramate for the prophylactic treatment of migraine, with placebo as active comparator, were included. Two reviewers independently screened the retrieved studies and extracted all data. Outcomes of interest were the 50% responder rates, the reduction in monthly migraine days, and adverse events leading to treatment discontinuation. Results were pooled and meta-analyzed, with sensitivity analysis based on the risk of bias of the studies, the monthly migraine days at baseline, and the previous use of other prophylactic treatments. Certainty evidence was judged according to the GRADE framework.

Results Eight out of 10,826 studies fulfilled the inclusion/exclusion criteria, accounting for 2,610 randomized patients. Six studies included patients with episodic migraine and two with chronic migraine. Topiramate dose ranged from 50 to 200 mg/day, and all studies included a placebo arm. There was a high certainty that topiramate: 1) increased the proportion of patients who achieved a 50% responder rate in monthly migraine days, compared to placebo [relative risk: 1.61 (95% confidence interval (CI): 1.29–2.01); absolute risk difference: 168 more per 1,000 (95% CI: 80 to 278 more)]; 2) was associated with 0.99 (95% CI: 1.41–0.58) fewer migraine days than placebo; 3) and had a higher proportion of patients with adverse events leading to treatment discontinuation [absolute risk difference 80 patients more per 1,000 (95% CI: 20 to 140 more patients)].

[†]Bianca Raffaelli, David García-Azorín, Deirdre M. Boucherie, Antoinette MaassenVanDenBrink, Dena Zeraatkar, Margarita Sanchez-del-Rio and Uwe Reuter contributed equally to this work.

*Correspondence: Uwe Reuter uwe.reuter@charite.de Full list of author information is available at the end of the article



© The Author(s) 2023. **Open Access** This article is licensed under a Creative Commons Attribution 4.0 International License, which permits use, sharing, adaptation, distribution and reproduction in any medium or format, as long as you give appropriate credit to the original author(s) and the source, provide a link to the Creative Commons licence, and indicate if changes were made. The images or other third party material in this article are included in the article's Creative Commons licence, unless indicated otherwise in a credit line to the material. If material is not included in the article's Creative Commons licence and your intended use is not permitted by statutory regulation or exceeds the permitted use, you will need to obtain permission directly from the copyright holder. To view a copy of this licence, visit http://creativecommons.gr/licenses/by/4.0/. The Creative Commons Public Domain Dedication waiver (http://creativecommons.gr/licenses/by/4.0/. The Creative Commons Public Domain and the credit line to the data.

Conclusions There is high-quality evidence of the efficacy of topiramate in the prophylaxis of migraine, albeit its use poses a risk of adverse events that may lead to treatment discontinuation, with a negative effect on patient satisfaction and adherence to care.

Introduction

In the late 1970s, a series of novel anticonvulsant class drugs, O-alkyl sulfamates, were developed. Out of 26 essayed drugs, McN-4853, also known as [2,3:4,5-bis-O-(1-methylethylidene-beta-D-fructopyranose sulfate], or ultimately as topiramate, showed an adequate balance of preclinical effectivity and minimal neurotoxicity, and it was selected for clinical development as a novel anticonvulsant drug [1]. In migraine, the first experiences date from the late 1990s as case series [2–4]. These promising results were followed by the first double-blind, placebo-controlled, randomized controlled trials, providing the necessary evidence [5, 6] for its label as a migraine prophylactic drug and its inclusion in the guidelines for migraine treatment [7].

Anticonvulsants are commonly used for the prophylaxis of migraine and some targets shared by this class include inhibition of the pathways involved in excitatory neurotransmission by glutamate, stimulation of inhibitory neurotransmission by γ-aminobutyric acid (GABA), as well as negative modulation of voltage-gated Na⁺ and Ca²⁺ channels, leading to decreased neuronal excitability [8-11]. The exact mechanisms which account for the prophylactic effect of topiramate in migraine remain unknown. It is proposed to act via inhibition of nociceptive neuronal firing in the trigeminocervical complex in animal models [12]. Topiramate can bind to AMPA and kainate receptors as well as Na⁺ channels in a dephosphorylated state, leading to downregulation of these targets [13]. As such, it can reduce the release of excitatory neurotransmitters [14, 15]. Moreover, topiramate is suggested to prevent the release of vasoactive peptides including calcitonin gene-related peptide (CGRP) by inhibition of voltage-gated Ca²⁺ channels on trigeminal nerve endings [16]. Upon binding to the $GABA_A$ receptors on neurons, topiramate may enhance the activity of GABA_A, thereby promoting inhibitory GABA neurotransmission [13–15]. Lastly, chronic administration of topiramate was demonstrated to suppress cortical spreading depression in a rat model, which is thought to be implicated in the pathophysiology of migraine aura [17]. Topiramate is also a weak carbonic anhydrase inhibitor [1]. Figure 1 summarizes the mechanism of action of topiramate.

Topiramate is considered as a first-choice drug for migraine prophylaxis. The aim of this study was to conduct a critical reappraisal of the existing evidence supporting the efficacy and tolerability of topiramate as a treatment for migraine prophylaxis.

Methods

This study is the third manuscript of a series of critical reappraisals of migraine prophylactic drugs. Methods are reported in detail in the preceding publications [18, 19]. In the following paragraphs, the key methodological aspects will be briefly mentioned.

Study design

To evaluate the efficacy and tolerability of topiramate in the preventive treatment of migraine, a systematic review and meta-analysis were conducted. The results are reported according to the Preferred Reporting Items for Systematic reviews and Meta-Analyses (PRISMA) statement, 2020 version [20].

Eligibility criteria

The inclusion criteria were: 1) randomized controlled trials; 2) trials in which 80% or more of patients are older than 18 years; 3) diagnosis of episodic or chronic migraine, according to established criteria; 4) focused on the prophylactic treatment of migraine; 5) having topiramate as one of the interventions; 6) with placebo as active comparator.

Studies were excluded if: 1) they were systematic reviews, scoping reviews, or narrative reviews; 2) the study design was non-randomized (i.e. cohort studies, case-control studies, or cross-sectional studies); 3) the study was focused on acute treatment; 4) the number of study participants per treatment arm was <25; 5) the results were reported only as conference abstracts.

Information sources

A literature search in MEDLINE, EMBASE, Cochrane CENTRAL and ClinicalTrials.gov databases was conducted, looking for trials of topiramate in migraine prevention.

Search strategy

The search included the time span between database inception and August 13, 2022, without language restrictions. In addition, we searched for relevant literature in the bibliographies of other systematic reviews and metaanalyses about topiramate [21]. Supplementary Material 1 presents the full search strategy.

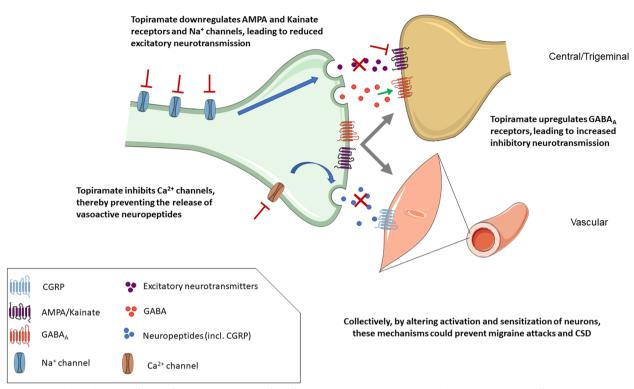


Fig. 1 Potential mechanisms of action for the anti-migraine effect of topiramate. Topiramate is proposed to act via inhibition of nociceptive neuronal firing in the trigeminocervical complex in animal models [12]. Firstly, excitatory neurotransmission is reduced via downregulation of postsynaptic AMPA/kainate receptors and Na + channels [13–15]. Moreover, topiramate enhances GABA_A receptor activity, thereby promoting inhibitory GABAergic neurotransmission [14, 15]. By inhibition of voltage-gated Ca²⁺ channels, topiramate may prevent the release of vasoactive neuropeptides including CGRP [16]. Collectively, by altering activation and sensitization of neurons, these mechanisms could prevent migraine attacks and cortical spreading depression [8, 17]

Selection process

Following training and calibration exercises to ensure sufficient agreement, two reviewers worked independently. First, titles and abstracts of search records were screened, and subsequently, the full text of records that deemed eligible were evaluated in detail.

Data collection process

Two independent reviewers collected all the study variables and completed a pre-defined database.

Data items - outcomes of interest

From the included trials, the following outcomes of interest were extracted: 50% responder rates, i.e. proportion of patients who experience a 50% or more reduction in monthly migraine days during the treatment period, when compared with the baseline period; monthly migraine days; and adverse events leading to treatment discontinuation [22, 23]. In case monthly migraine days were not reported, we used the number of monthly migraine attacks as surrogate parameter for

all outcomes of interest. Outcomes were selected based on the International Headache Society guidelines for controlled trials of preventive treatment of migraine in adults, and were harmonized in all the studies of these EHF series [18, 19]. Data was extracted at the latest reported follow-up point in which patients were still receiving topiramate.

Trials reported on a range of doses of topiramate from 50 to 200 mg, with most trials reporting on 100 mg. In our primary analysis, we combine all doses of topiramate, since most data comes from trials reporting on 100 mg and based on sensitivity analyses that suggested excluding studies with doses less than 100 mg had minimal impact on the pooled effect estimate. When trials compared more than one dose of topiramate with placebo, we combined the results of all doses together using methods described by Rucker and colleagues [24].

A series of additional variables were collected, including the trial name, the specific intervention, the trial duration, the number of randomized patients, the type of migraine (episodic vs. chronic), the monthly migraine days per month at baseline, gender, and age.

Study risk of bias assessment

For each trial, two independent reviewers evaluated the risk of bias using a modified Cochrane RoB 2.0 tool [25, 26]. Several domains were considered, including the randomization process, deviations from the intended intervention, missing outcome data, outcome measurements, and selection of reported results. Each domain was rated as either "low risk of bias", "some concerns—probably low risk of bias", "some concerns—probably high risk of bias", or "high risk of bias".

Synthesis methods

First, a narrative summary of the evidence was performed. Second, the study results were pooled and meta-analyzed. The meta-analyses for all outcomes were performed using the *meta* and *metafor* packages in R (version 4.1.2) [27, 28], as previously described [18]. In addition, sensitivity analyses were performed by subgroup pairwise meta-analysis and meta-regressions based on the following trial characteristics: risk of bias (low vs. high); monthly migraine days at baseline (below vs. above the median value); participants with previous use of other prophylactic treatments.

Variability between studies was assessed with the τ^2 between study variance, and study heterogeneity was estimated with the I² statistic, considering an I² > 50% as a statistically significant heterogeneity.

Certainty of evidence assessment

Using the GRADE approach [29], the certainty of evidence was evaluated, by assessing the risk of bias, inconsistency, indirectness, imprecision, and publication bias for each comparison. The quality of each comparison was rated as either high, moderate, low, or very low. We applied GRADE simple language summaries to report the results, using declarative statements for high certainty evidence, "probably" for moderate certainty evidence, "may" for low certainty evidence, and "very uncertain" for very low certainty evidence.

Results

Out of 10,826 unique records, eight studies were eligible for at least one outcome analysis, accounting for 2610 patients. The duration of follow-up varied between 16 and 256 weeks. Figure 2 shows the flow diagram of the study selection process. Table 1 summarizes the key characteristics of the included trials.

Narrative description of topiramate in placebo-controlled trials

Episodic migraine

In 2004, three MIGR studies (MIGR-001 [30], MIGR-002 [6], and MIGR-003 [31]) were published comparing different doses of topiramate with placebo in patients aged 12–65 years with 3 to 12 migraine attacks per month but no more than 15 monthly headache days. Participants with a maximum of two prior preventive treatments were allowed in the trial, but no concomitant use of another preventive drug was permitted. Primary endpoint was the reduction in mean monthly migraine frequency during the whole 26-week trial period, defined as the number of migraine attacks per month. Monthly migraine days (MMD) and the 50% responder rates were second-ary endpoints.

The US-American MIGR-001 study compared three doses of topiramate (50 mg/day, 100 mg/day, 200 mg/ day) to placebo [30]. All topiramate doses were associated with higher 50% responder rates compared to placebo (36% for 50 mg, 54% for 100 mg, and 52% for 200 mg vs. 23% for placebo). The two higher topiramate doses led to a significant reduction of MMD (from 6.4 to 3.7 for 100 mg; from 6.1 to 4.0 for 200 mg vs. from 6.1 to 5.2 for placebo), while the 50 mg group did not reach a significant difference. A total of 94 participants

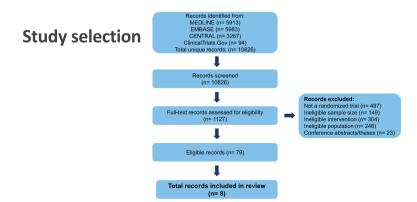


Fig. 2 Flow diagram of screened, included, excluded and analyzed studies for the European Headache Federation (EHF) critical re-appraisals and meta-analyses of oral drugs in migraine prevention

Study	Trial name	Interventions vs. placebo	Trial duration (double-blind phase)	Number of randomized patients	Migraine type	MMD at baseline	Mean age (years)	% Male
Silberstein 2004 [30]	MIGR-001	Topiramate 50/100/200 mg	26 weeks	487	EM	6.4	40.3	11.3
Brandes 2004 [6]	MIGR-002	Topiramate 50/100/200 mg	26 weeks	483	EM	6.5	38.8	13.2
Diener 2004 [31]	MIGR-003	Topiramate 100/200 mg Propranolol 160 mg	26 weeks	575	EM	6.0	40.9	20.2
Mei 2004 [32]	-	Topiramate 100 mg	16 weeks	50	EM	5.5	39.2	45.8
Silberstein 2006 [33]	-	Topiramate 200 mg	20 weeks	213	EM	4.9	40.5	14.2
Diener 2007 [34]	TOPMAT-MIG-201	Topiramate 50–200 mg	16 weeks	59	СМ	15.9	46.2	25.4
Silberstein 2007 [35] + Silberstein 2009 [36]	Topiramate Chronic Migraine	Topiramate 100 mg	16 weeks	358	СМ	15.2	38.2	14.7
Lipton 2011 [37]	INTREPID	Topiramate 100 mg	26 weeks	385	(HF)EM	11.7	40.3	10.9

Table 1 Key characteristics of the included trials

CM Chronic migraine, EM Episodic migraine, HF High frequency, MMD Monthly migraine days. Topiramate doses represent total daily dose

discontinued the trial due to adverse events (23% of patients in the topiramate groups vs. 9% of patients in the placebo group). The adverse events that most frequently led to withdrawal comprised of paresthesia, fatigue, nausea, anorexia, and memory and language problems.

The North American MIGR-002 study investigated the same topiramate doses as in the MIGR-001 trial [6]. The 100-mg and 200-mg groups met the primary endpoint, i.e., reduction in the number of monthly migraine attacks vs. placebo. All topiramate groups reached a higher 50% responder rate than placebo (39% for 50 mg, 49% for 100 mg, 47% for 200 mg vs. 23% for placebo). The reduction of MMD also favored topiramate 100 mg (-2.6) and topiramate 200 mg (-2.9) to placebo (-1.3). Withdrawal rates due to adverse events were 17% in the 50-mg group, 27% in the 100-mg group, and 21% in the 200-mg group vs. 12% in the placebo group. The most frequent adverse events leading to withdrawal were paresthesia, fatigue, diarrhea, and cognitive problems.

The multinational MIGR-003 study compared topiramate 100 mg/day or 200 mg/day with placebo and with propranolol 160 mg/day as an active control [31]. The comparison with propranolol is not included in the pooled quantitative analysis of this manuscript. The reduction in the mean number of monthly migraine attacks was significantly different to placebo in the 100mg group but not in the 200-mg group. Moreover, the 100-mg group was superior to placebo in the reduction of MMD (-1.8 vs. -1.1 for placebo), while both topiramate groups had higher 50% responder rates than placebo (37% for 100 mg, 35% for 200 mg vs. 22% for placebo). Efficacy in the topiramate groups was comparable to propranolol. Adverse events led to treatment discontinuation in 37 patients with topiramate 100 mg (26%), 63 (44%) patients with topiramate 200 mg vs. 15 (10%) patients with placebo, most commonly paresthesia, fatigue, nausea, and cognitive problems.

Mei et al. randomly assigned patients with 2 to 6 migraine attacks per month to receive topiramate or placebo in a 1:1 ratio for 16 weeks [32]. The topiramate start dose was 25 mg/day, which was gradually titrated up to 100 mg/day by the end of the first trial month. The primary endpoint was the reduction of monthly migraine attacks from baseline to weeks 12 to 16. Topiramate was statistically superior to placebo in reaching the primary endpoint (topiramate: from 5.26 to 2.60; placebo: from 5.76 to 4.57). The number of MMD was not reported. In addition, the 50% responder rate was higher in the topiramate group compared to the placebo group (63%) vs. 21%). In the topiramate group, 17 patients (29%) discontinued the trial due to adverse events vs. two (4%) in the placebo group. The most common adverse events leading to discontinuation included cognitive problems, paresthesia, weight loss, and somnolence.

Silberstein et al. evaluated the preventive efficacy and tolerability of topiramate 200 mg/day compared to placebo in patients with 3 to 8 migraine attacks per month [33]. Primary endpoint was the change in the mean

number of monthly migraine attacks during the entire double-blind study phase. The study did not meet its primary endpoint. Indeed, the reduction in monthly migraine attacks between topiramate 200 mg (-1.42) and placebo (-1.04) was not statistically different. Also, the 50% responder rate was only numerically but not significantly different in the topiramate group compared to placebo (40% vs. 34%). Twenty-one (15%) patients in the topiramate group discontinued the trial due to adverse events, including fatigue, nausea, and paresthesia.

The most recent placebo-controlled trial for topiramate is the INTREPID study [37]. The study included high-frequency episodic migraine, defined as 9 to 14 MMD. The aim of the study was to investigate whether topiramate (100 mg/day) can prevent the progression to chronic migraine. Accordingly, the primary endpoint of this trial was the percentage of participants with chronic migraine at month 6. The study revealed similar transformation rates in the topiramate and placebo group and did not meet the primary endpoint. However, topiramate treatment resulted in a significant reduction of MMD compared with placebo (-6.6 vs. -5.3). The 50% responder rates were higher in the topiramate group, but the exact proportions were not reported. Twenty-one (11%) patients in the topiramate group and 18 (9%) patients in the placebo group discontinued the trial due to limiting adverse events. The most common adverse events were paresthesia, fatigue, and dizziness.

Chronic migraine

Two studies assessed the preventive properties of topiramate in patients with chronic migraine [34, 35].

The TOPMAT-MIG-201 trial enrolled 59 patients with chronic migraine defined as \geq 15 MMD for at least three months before trial entry and≥12 MMD during the 4-week baseline phase [34]. Participants were randomized 1:1 to receive either placebo or topiramate in a dose between 50 and 200 mg/day, according to the investigator's judgement. The study was completed by 38 patients. Primary endpoint was the change in MMD from baseline to the last trial month (-3.5 in the topiramate group vs. +0.2 in the placebo group). Participants receiving topiramate had significantly higher 50% responder rates compared to placebo (22 vs. 0%). Six (19%) patients in the topiramate group discontinued the study due to insufficient tolerability compared to three (11%) in the placebo group. Overall, the three most common adverse events were paresthesia, nausea, and dizziness.

The second study on chronic migraine by Silberstein et al. randomized 328 participants in a 1:1 ratio to placebo or topiramate with a target dose of 100 mg/day [35]. Overall, 182 subjects continued the study until the end. In this study, the definition of chronic migraine was \geq 15 monthly headache days, at least 50% of which fulfilled the migraine criteria. The change of monthly migraine/migrainous days from baseline to the entire 16-week double-blind treatment phase was the primary endpoint. A migrainous day was defined as a day with moderate or severe headache with at least one feature among unilaterality, pulsatile character, photophobia and/or photophobia, nausea and/or vomiting, or worsening through physical activity. Treatment with topiramate led to a reduction of -6.4 migraine/migrainous days per month, while placebo reduced them by 4.7 days. The 50% responder rates, published in a subsequent publication, were 37.3% vs. 28.8% for topiramate vs. placebo and differences did not reach statistical significance [36]. In the topiramate group, 18 participants (11%) discontinued the trial due to adverse events, while this was the case for 10 subjects (6%) on placebo. The most frequent adverse events with topiramate were paresthesia, upper respiratory tract infections, and fatigue.

Quantitative analysis

All trials described above were included in the quantitative analysis of at least one outcome of interest. Table 2 summarizes key findings of the different meta-analyses.

Monthly migraine days

Our quantitative analysis for MMD included 2,361 participants from all eight studies (Fig. 3). Six studies provided direct information about MMD [6, 30, 31, 34, 35, 37]. For the remaining two [32, 33], we used the number of monthly migraine attacks as a surrogate parameter.

Overall, the meta-analysis revealed a high certainty evidence that treatment with topiramate reduces migraine frequency over time with a mean difference of 0.99 days compared to placebo. Five studies were deemed at low risk of bias [6, 30, 31, 33, 35], and three studies at high risk of bias [30, 34, 37] (Fig. 4). Reasons for the low rating were mostly missing outcome data.

Pairwise meta-regressions did not show different results for trials at high risk of bias compared with trials at a low risk of bias (Supplementary Material 2). Similarly, a subgroup analysis based on mean MMD at baseline and prior use of migraine preventive treatments revealed similar results as the primary analysis (Supplementary Material 2).

50% responder rate

Six trials including 1,959 participants reported the 50% responder rates as an outcome [6, 30, 31, 33, 34, 36]. We found high certainty of evidence that topiramate increased the 50% responder rates (Fig. 5). Across these trials, the relative effect of topiramate compared to

Table 2 Topiramate compared to placebo for migraine prophylaxis

Patient or population: migraine Intervention: prophylaxis with topiramate Comparison: placebo							
Outcomes	№ of participants	Certainty of	Relative effect (95% CI)	Anticipated absolu	ute effects		
	(studies) Follow-up	the evidence (GRADE)		Risk with placebo	Risk difference with topiramate		
50% or more reduction in monthly migraine days	1,959 (6 RCTs)	High	RR 1.61 (1.29 to 2.01)	275 per 1,000	168 more per 1,000 (80 more to 278 more)		
Monthly migraine days	2,361 (8 RCTs)	High	-	N/A	MD 0.99 migraine days fewer (1.41 fewer to 0.58 fewer)		
Adverse events leading to discontinuation	1000 (8 RCTs)	High	RD 0.08 (0.02 to 0.14)	0 per 1,000	80 more per 1,000 (20 more to 140 more)		

The risk in the intervention group (and its 95% confidence interval) is based on the assumed risk in the comparison group and the relative effect of the intervention (and its 95% CI)

CI Confidence interval, MD Mean difference, RCT Randomized controlled trial, RR Risk ratio, RD Risk difference

GRADE Working Group grades of evidence

High certainty: we are very confident that the true effect lies close to that of the estimate of the effect

Moderate certainty: we are moderately confident in the effect estimate: the true effect is likely to be close to the estimate of the effect, but there is a possibility that it is substantially different. Low certainty: our confidence in the effect estimate is limited: the true effect may be substantially different from the estimate of the effect. Very low certainty: we have very little confidence in the effect estimate: the true effect is likely to be substantially different from the estimate of the effect.

Study	Experimenta Total Mean SE	Control Total Mean SD	Mean Difference	MD 95%–C	Weight Weight (common) (random)
103 Mei 2004 207 Silberstein 2009 421 Brandes 2004 479 Silberstein 2004 646 Silberstein 2006 756 Lipton 2011 920 Diener 2004	35 2.60 153 -6.40 5.8000 353 -2.40 3.4613 354 4.12 4.0000 138 -1.43 2.5400 159 -6.62 3.5400 282 -1.54 2.9700	114 -1.30 3.4167 115 5.30 3.6000 73 -1.04 2.5400 171 -5.26 3.5900		-1.97 -1.70 [-2.94; -0.46 -1.10 [-1.83; -0.38 -1.18 [-1.96; -0.40 -0.39 [-1.11; 0.33 -1.36 [-2.13; -0.59 -0.44 [-1.02; 0.14	17.6% 17.6% 15.2% 16.2% 17.7% 17.6% 15.5% 16.4%
999 Diener 2007 Common effect model Random effects mode Heterogeneity: $I^2 = 49\%$,	l	0 27 0.20 4.7000 833	-6 -4 -2 0 2 4	-3.70 [-6.51; -0.89 -0.92 [-1.22; -0.61] -0.99 [-1.41; -0.58]	100.0%

Fig. 3 Forest plot showing meta-analysis comparing topiramate with placebo for the reduction of monthly migraine days

placebo was 1.61 (95% CI 1.29–2.01). One trial [34] was rated as high risk of bias and the remaining five as low risk of bias.

Separate subgroup analyses based on baseline migraine frequency, prior use of preventive medication, and risk of bias showed results consistent with the primary analysis (Supplementary Material 3).

Adverse events leading to discontinuation

Overall, 322 out of 1,561 participants receiving topiramate within eight trials ended the study prematurely due to adverse events [6, 30-35, 37]. Topiramate led to higher discontinuation rates than placebo with a risk difference of 0.08 (95% CI 0.02–0.14) (Fig. 6). The certainty of evidence was deemed as high. Subgroup analyses based on risk of bias, migraine frequency, and previous preventive medication yielded similar results as the primary analysis (Supplementary Material 4).

Discussion

In this systematic review and meta-analysis, the existing evidence regarding the efficacy and tolerability of topiramate was revisited, based on data from eight randomized controlled trials (RCTs) with 2,610 individuals with migraine. The certainty of the gathered evidence was judged as high, according to the GRADE system approach. The main findings of this analysis were: 1) patients treated with topiramate showed a 61% higher chance of having a 50% responder rate than patients

Trial	Randomization	Deviations from the intended intervention	Missing outcome data	Measurement of outcome	Selection of the reported results		
50% or more redu	ction in mo	nthly migra	ine/headac	he days			
Brandes 2004							
Diener 2004	0				0		
Diener 2007					0		
Silberstein 2004					0		
Silberstein 2006					0		
Silberstein 2009			\bigcirc				-
Monthly migraine,	/headache	days	-	-	-	Low risk of bias	
Brandes 2004					0	Probably low risk of bias	0
Diener 2004					0	Probably high risk of bias	
Diener 2007						High risk of bias	
Lipton 2011							
Mei 2004							
Silberstein 2004							
Silberstein 2006							
Silberstein 2009			\bigcirc				
Adverse events lea	ading to dis	continuatio	n				
Brandes 2004							
Diener 2004							
Diener 2007							
Lipton 2011							
Mei 2004							
Silberstein 2004							
Silberstein 2006							
Silberstein 2009							

Fig. 4 Risk of bias ratings for the randomized controlled trials of topiramate vs. placebo included in this meta-analysis

Study	Experime Events			ntrol Total		Ri	sk Rat	io		RR	9	5%–CI	Weight (common)	Weight (random)
207 Silberstein 2009	62	165	47	163						1.30	[0.95;	1.78]	23.6%	22.2%
421 Brandes 2004	159	353	26	114			<u> </u>			1.97	[1.38;	2.82]	19.6%	19.5%
479 Silberstein 2004	168	354	26	115			 +			2.10	[1.47;	3.00]	19.6%	19.5%
646 Silberstein 2006	55	138	25	73						1.16	[0.80;	1.70]	16.3%	18.3%
920 Diener 2004	101	282	31	143						1.65	[1.17;	2.34]	20.5%	19.9%
999 Diener 2007	7	32	0	27			- ;			12.69	[0.76; 2	12.36]	0.3%	0.6%
Common effect model Random effects mode Heterogeneity: $I^2 = 50\%$,		1324 p = 0.	07	635	[\$ \$]		[1.43; [1.29;		100.0% 	 100.0%
					0.01	0.1	1	10	100					

Fig. 5 Forest plot showing meta-analysis comparing topiramate with placebo for 50% responder rates

treated with placebo; 2) the median reduction in the number of MMD was 0.99 migraine day greater than with placebo; and 3) ~ 20% of patients who received topiramate discontinued the treatment due to treatment emergent adverse events.

Topiramate is the only unspecific oral preventive treatment with high certainty evidence for reaching a 50% reduction of MMD [38]. Its efficacy is comparable to other standard oral preventive treatments such as

beta-blockers or amitriptyline, but the level of available evidence is higher for topiramate than for the other substances [38]. Of note, it is also the substance with the highest rates of adverse events leading to discontinuation [38].

Tolerability is indeed topiramate's Achilles tendon. Various adverse events may emerge, but luckily, most of these seem mild and resolve after topiramate discontinuation [6, 30–35, 37]. The most recent version

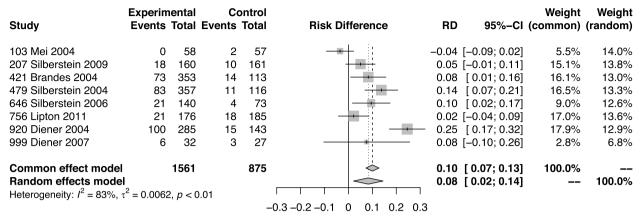


Fig. 6 Forest plot showing meta-analysis comparing topiramate with placebo for adverse events leading to discontinuation

of the Cochrane review, including published evidence until 2013 of topiramate for episodic migraine prophylaxis, showed that adverse events were more frequent in patients treated with topiramate, with a number needed to harm (NNH) ranging from 3 to 25, compared to 2 to 17 in the case of placebo [39]. The adverse events with the lower NNH, in the case of topiramate 100 mg/day, were paresthesia (NNH=3), taste disturbances (NNH=14), anorexia (NNH=17), weight loss (NNH=17), fatigue (NNH=25), and memory problems (NNH=25). In the case of topiramate 200 mg/day, all NNH reduced to approximately half the numbers of 100 mg/day [39]. In addition, congenital malformations and neurodevelopmental disorders, including autism spectrum disorders or intellectual disability in offspring of women exposed to topiramate during pregnancy may occur [40]. According to a recent population-level study, prenatal exposure to topiramate was associated to an adjusted Hazard ratio (aHR) of 1.7 (95% CI, 1.0–2.8) for any neurodevelopmental disorder associated with topiramate doses lower than 100 mg per day and aHR: 2.9 (95%CI, 1.3-6.7) for doses of 100 mg per day or more compared with children from the general population within an 8-year risk period [41]. Given the documented interactions of topiramate beyond the 100 mg/day dosage threshold with oral contraceptives, a cautious approach is warranted when considering topiramate's utilization in women of reproductive age [42]. This led to the European Medicines Agency Pharmacovigilance Risk Assessment Committee towards a recommendation of avoiding topiramate in woman of childbearing age that are not using high efficacy contraceptive methods [43].

In 2004, a study using propranolol as an active comparator showed a higher discontinuation rate due to adverse events for topiramate (26% and 43.7% for topiramate 100 and 200 mg/day respectively) versus 20.3% for propranolol 160 mg/day, while metrics on changes in migraine frequency, 50% responder rate, migraine days, or days of acute medication use were similar within the three groups [31]. In 2019, a parallel group, randomized, open-label study in chronic migraine patients compared topiramate 50–100 mg/day (n=140) versus 155 IE of onabotulinumtoxinA (n = 142) [44]. Patients who discontinued topiramate treatment for any reason were allowed to cross over and receive onabotulinumtoxinA. Fewer topiramate-treated patients completed the 32-week period compared to onabotulinumtoxinA (59% vs. 81%). Treatment-emergent adverse events were more frequent in patients treated with topiramate (70% vs. 17%). Efficacy endpoints favored onabotulinumtoxinA [44]. In 2022, a parallel group, randomized, double-blind, doubledummy study (HER-MES) compared topiramate 100 mg/ day (n = 388) versus erenumab 70–140 mg (n = 389) every 4 weeks for a 24-week period [45]. The primary outcome was the proportion of patients with adverse events leading to treatment discontinuation, which was higher in topiramate-treated patients compared with erenumab (38.9% vs. 10.6%). The proportion of patients who achieved a 50% responder rate was lower in the case of topiramate (31.2% vs. 55.4% with erenumab), and patientreported outcomes were also more favorable in patients treated with erenumab [45].

In the direct comparison between topiramate versus other preventive drugs, the evidence is limited. A parallel group, randomized, double-blind controlled study, conducted between May 2019 and February 2021 compared the change in migraine days per 28 weeks at the end of a 24 weeks treatment period in chronic migraine patients treated with topiramate 100 mg/day (n=46) or propranolol (n=49) [46]. The reduction in migraine days per month was -5.3±1.2 days within patients treated with topiramate, and -7.3±1.1 days within patients treated

with propranolol, albeit differences were not statistically significant [46]. In the case of amitriptyline, a parallel group, randomized, double-blind, double dummy study compared topiramate 100 mg/day (n = 172) versus amitriptyline 25 mg/day (n = 159), between patients with 3-12 migraine days per month, with no statistically significant differences in the reduction in the number of monthly migraine episodes [47]. Smaller parallel group, randomized, double-blind studies have compared migraine patients treated with topiramate versus amitriptyline (n=73), with no striking differences between groups [48]. In the case of flunarizine, a prospective, open-label study compared the efficacy of 50 mg/day topiramate (n=31) versus 10 mg/day flunarizine (n=31), with better efficacy and tolerability in the flunarizine arm, however, in this study the treatment dose was lower than in most trials, and thus, the results should be interpreted cautiously [49]. This is supported by the results of another open-label prospective study including patients with chronic migraine compared the change in the number of headache days per month during a 12 month period in patients treated with 100 mg/ day topiramate (n = 44), 5 mg/day flunarizine (n = 39) or a combination of topiramate + flunarizine (n=43), with no differences in the efficacy outcomes between groups [50]. Regarding zonisamide, a parallel group, randomized, double blind study compared the efficacy of topiramate 100 mg/day (n = 40) versus 200 mg/day zonisamide (n = 40) after 12 weeks of treatment, with no differences in the efficacy or tolerability outcomes, except for headache intensity [51].

In the present study, topiramate was only compared to placebo. However, in a recent network meta-analysis that compared calcitonin gene-related peptide (CGRP) monoclonal antibodies (mAbs) and gepants versus oral prophylactic drugs with the same methodology of the present study showed a more favorable profile of the former therapies in terms of efficacy and tolerability [38]. A meta-analysis published in 2021 indirectly compared the efficacy and tolerability of topiramate vs. anti-CGRP mAbs [52]. The efficacy results were relatively similar, expressed as number needed to treat (NNT) to achieve a 50% responder rate (7 vs. 6), while tolerability was far worse in the case of topiramate, with a NNH of 9, compared with 130 in the case of anti-CGRP mAbs [52]. In another comparison to anti-CGRP and onabotulinumtoxinA, with 21 studies accounting for 13,302 patients, topiramate had the highest effect size in the 50% responder rate analysis albeit with the highest drop-out rate as well [53].

One of the main limitations of migraine prophylaxis RCTs is the relatively short duration of the double-blind period, usually 3 or 6 months, while in the real-world

setting patients are frequently treated for 9-12 months [54]. The open label extension of one RCT [35] showed that the efficacy of topiramate was sustained during the twelve-months observation period [55]. Moreover, topiramate is the only oral migraine preventive for which sustained efficacy after treatment discontinuation has been documented by an RCT [56]. In 2007, a study included 818 patients that were treated for 26 weeks with topiramate in an open-label phase, followed by a randomized, double-blind, placebo-controlled phase (26 weeks) including 255 patients treated with topiramate (100 mg/day) and 259 patients treated with placebo [56]. The change in the number of migraine days during the last 4 weeks of the open-label phase, compared to the last 4 weeks of the double-blind phase showed a higher difference within patients treated with placebo (+1.19 days vs. -0.36 days), but still a sustained benefit compared to the baseline phase. Therefore, these findings suggest that the effect of topiramate may extend beyond the treatment phase. These reasons may explain why topiramate was considered as the preferred drug in the treatment of chronic migraine and the most effective migraine prophylactic drug in a survey including 155 neurologists [57].

The evidence from this systematic review and metaanalysis should be interpreted according to its limitations and the risk of bias of some trials. Additional outcomes, including monthly headache days, number of migraine attacks, acute medication days, patient-reported outcomes and specific adverse events were not characterized. Moreover, migraine attacks were considered as surrogate parameters for monthly migraine days, when these were not available, which might have led to slightly different results in the meta-analysis. In our sensitivity analyses, studies were stratified according to the median baseline migraine frequency, instead on the migraine subtype. This was done because the employed parameter was migraine days and no headache days, however, future studies could evaluate specifically this based on headache days, or according to the migraine subtype. In studies with different dosages of topiramate, the active arms were combined using well-established procedures [24]. Considering only the higher dosages, e.g., by excluding the 50 mg arms, would have led to a better overall efficacy outcome. However, it would have also negatively impacted the estimation about tolerability. Our study differed from prior published systematic reviews and metaanalyses [20] in the criterion of including patients with at least 25 patients per treatment arm, which excluded some studies with smaller sample sizes. Most of the included studies were published previous to the current version of the International Classification of Headache Disorders and diagnostic criteria for chronic migraine have varied. Future studies should identify response and tolerability predictors, and explore how long the benefit lasts, whenever this occurs.

Conclusion

We found high-certainty evidence in randomized, double-blind, placebo-controlled trials supporting the efficacy of topiramate in the prophylactic treatment of migraine. The proportion of patients on topiramate who achieved a 50% responder rate and the reduction in the number of MMD was higher than in patients treated with placebo. On the other hand, patients treated with topiramate had a higher risk of experiencing a treatment-emergent adverse event leading to treatment discontinuation. The real-world clinical practice of using topiramate is often constrained by its widely recognized low tolerability.

Abbreviations

AMPA CGRP CI CM EM GABA HFEM MMD NNH NNT NR PRISMA RCT RD	α-Amino-3-hydroxy-5-methyl-4-isoxazolepropionic acidCalcitonin Gene-Related PeptideConfidence IntervalChronic MigraineEpisodic Migraineγ-AminoButyric AcidHigh Frequency Episodic MigraineMonthly Migraine DaysNumber Needed to HarmNumber Needed to TreatNot ReportedPreferred Reporting Items for Systematic ReviewsRandomized Controlled TrialRisk Difference
rob	Risk Of Bias
RR	Risk Ratio

Supplementary Information

The online version contains supplementary material available at https://doi. org/10.1186/s10194-023-01671-5.

Additional file 1. Search Strategies.

Additional file 2: Supplementary Material 2.1. Subgroup analysis for the reduction in monthly migraine days based on the number of monthly migraine days at baseline (below vs. above the median value). NR = not reported. **Supplementary Material 2.2.** Subgroup analysis for the reduction in monthly migraine days based on the proportion of patients that had previously used prophylactic therapy (below vs. above the median value). NR = not reported. **Supplementary Material 2.3.** Subgroup analysis for the reduction in monthly migraine days based on the risk of bias (high vs. low). Rob = risk of bias.

Additional file 3: Supplementary Material 3.1. Subgroup analysis for the 50% responder rate based on the number of monthly migraine days at baseline (below vs. above the median value). NR = not reported. Supplementary Material 3.2. Subgroup analysis for the 50% responder rate based on the proportion of patients that had previously used prophylactic therapy (below vs. above the median value). NR = not reported. Supplementary Material 3.3. Subgroup analysis for the 50% responder rate based on the risk of bias (high vs. low). Rob = risk of bias.

Additional file 4: Supplementary Material 4.1. Subgroup analysis for adverse events leading to discontinuation based on the number of monthly migraine days at baseline (below vs. above the median value).

NR = not reported. **Supplementary Material 4.2.** Subgroup analysis for adverse events leading to discontinuation based on the proportion of patients that had previously used prophylactic therapy (below vs. above the median value). NR = not reported. **Supplementary Material 4.3.** Subgroup analysis for adverse events leading to discontinuation based on the risk of bias (high vs. low). Rob = risk of bias.

Acknowledgements

None.

Authors' contributions

BR, DGA, DMB, AMvdB, MSdR and UR initiated the review drafting and revision of the article. FMA, CID, RGG, CL, SS, DU and JV contributed with a critical review of the article. Statistical analyses were performed by DZ and SK. BR, DGA, DMB, AMvdB, SK and DZ prepared figures and tables. All authors read and approved the final manuscript.

Funding

Open Access funding enabled and organized by Projekt DEAL.

Availability of data and materials

All data generated or analysed during this study are included in this published article [and its supplementary information files].

Declarations

Ethics approval and consent to participate Not applicable.

Consent for publication

Not applicable.

Competing interests

Deirdre M. Boucherie, Sarah Kirsh and Dena Zeraatkar report no conflict of interest.

Bianca Raffaelli has received honoraria for lectures/presentations from AbbVie/ Allergan, Eli Lilly, Lundbeck, Novartis, and Teva. Bianca Raffaelli has received research funding from Novartis, the German Research Foundation and the German Migraine and Headache Society. Bianca Raffaelli serves of Junior Editor for The Journal of Headache and Pain and as associate editor for Frontiers in Neurology.

David García-Azorín has received personal compensation for consulting/advising from the World Health Organization. Non-profit board membership in the Spanish Society of Neurology, and the European Union of Medical Specialist section of Neurology. Research funding from the Regional Health Administration (Gerencia Regional de Salud SACYL) in Castilla y Leon, Spain. Speaker/ travel grants/clinical trials from Teva, Allergan, Amgen, Eli Lilly, Lundbeck, Novartis, and Biohaven.

Faisal Mohammad Amin has received honoraria for delivering lectures and/ or participation in advisory boards for AbbVie, Pfizer, Teva, Lundbeck, Novartis and Eli Lilly. Faisal Mohammad Amin serves as associate editor for the journals Headache Medicine, Acta Neurologica Scandinavica, Frontiers in Neurology and Frontiers In Pain Research. Faisal Mohammad Amin serves as president of the Danish Headache Society and a member of the Board of Directors in European Headache Federation.

Christina I Deligianni has received IHS research fellowship grant, scholarship from Hellenic society of Neurology. Christina I Deligianni serves as a member of the Board of Directors in the European Headache Federation.

Raquel Gil-Gouveia reports honoraria for lectures/presentations from AbbVie/ Allergan, Eli Lily, Lundbeck, Novartis, Teva, Organon, Pfizer; participated in clinical trials as the principal investigator for AMGEN, Novartis, Lundbeck. research grants from Novartis. Raquel Gil-Gouveia serves as a member of the Board of Directors in European Headache Federation.

Christian Lampl has received consulting fees and honoraria for lectures/ presentations from AbbVie/Allergan, Eli Lilly, Lundbeck, Novartis, Pfizer and Teva. CL participated in clinical trials as the principal investigator for Eli Lilly. Intellectual Christian Lampl is president of the European Headache Federation and associate editor for The Journal of Headache and Pain. Simona Sacco reports personal fees as speaker or advisor for Abbott, Allergan-Abbvie, AstraZeneca, Eli Lilly, Lundbeck, Novartis, NovoNordisk, Pfizer, Teva; research grants from Novartis and Uriach; fees for CME/education from Medscape and Neurodiem Ology Medical Education; Intellectual as president elect European Stroke Organisation, second vice president of the European Headache Federation, specialty chief editor in Headache and Neurogenic Pain for Frontiers in Neurology, associate editor for The Journal of Headache and Pain, assistant editor for Stroke.

Derya Uluduz receives honoraria from Allergan-Abbvie, TEVA; consulting fees and honoraria for lectures/presentations from Eli Lily, Novartis, Allergan/ Abbvie and Neutec participated in clinical trials as the sub-investigator for AMGEN, Novartis. Derya Uluduz serves as a member of the Board of Directors in the European Headache Federation.

Jan Versijpt received personal fees and nonfinancial support from Teva, personal fees from Novartis and Lundbeck, and grants and nonfinancial support from Allergan/Abbvie. Jan Versijpt serves as a member of the Board of Directors in the European Headache Federation.

Antoinette MaassenVanDenBrink received honoraria, research and/or travel grants from Allergan/Abbvie, Amgen/Novartis, Eli Lilly, Satsuma and Teva as principal investigator. Intellectual Antoinette MaassenVanDenBrink is vice-president of the European Headache Federation and associate editor for The Journal of Headache and Pain.

Margarita Sanchez-del-Rio has received consulting fees and honoraria for lectures/presentations from Eli Lily, Lundbeck, Novartis, Teva and Pfizer. Intellectual as Secretary of the European Headache Federation, Review Editor on the Editorial Board of Headache and Neurogenic Pain (specialty section of Frontiers in Neurology). Margarita Sanchez-del-Rio serves as a member of the Board of Directors in the European Headache Federation.

Uwe Reuter has received consulting fees, research grants or fees for presentations from Abbie, Allegan, Amgen, Lilly, Lundbeck, Medscape, Novartis, Pfizer, StreaMedup, Teva and the German Government (BMBF). Uwe Reuter is treasurer of the European Headache Federation.

Author details

¹Department of Neurology, Charité Universitätsmedizin Berlin, Berlin, Germany. ²Clinician Scientist Program, Berlin Institute of Health at Charité (BIH), Berlin, Germany. ³Headache Unit, Neurology Department, Hospital Clínico Universitario de Valladolid, Valladolid, Spain.⁴Department of Internal Medicine, Division of Vascular Medicine and Pharmacology, Erasmus MC Medical Center, Rotterdam, the Netherlands. ⁵Department of Neurology, Danish Headache Center, Copenhagen University Hospital - Rigshospitalet, Copenhagen, Denmark. ⁶Department of Brain and Spinal Cord Injury, Copenhagen University Hospital – Rigshospitalet, Copenhagen, Denmark. ⁷Department of Neurology, Athens Naval Hospital, Athens, Greece. ⁸Hospital da Luz Headache Center, Neurology Department, Hospital da Luz Lisboa, Lisbon, Portugal.⁹Center for Interdisciplinary Research in Health, Universidade Católica Portuguesa, Lisbon, Portugal. ¹⁰Department of Anesthesia and Department of Health Research Methods, Evidence and Impact, McMaster University, Hamilton, Canada. ¹¹Department of Neurology and Stroke Unit, Konventhospital Barmherzige Brüder Linz, Linz, Austria.¹²Headache Medical Center Linz, Linz, Austria. ¹³ Department of Biotechnological and Applied Clinical Sciences, University of L'Aquila, L'Aquila, Italy. ¹⁴Department of Neurology Istanbul Cerrahpasa Medical Faculty, Istanbul, Turkey. ¹⁵Department of Neurology, Vrije Universiteit Brussel (VUB), Universitair Ziekenhuis Brussel (UZ Brussel), Brussels, Belgium. ¹⁶Department of Neurology, Clinica Universidad de Navarra, Madrid, Spain. ¹⁷Universitätsmedizin Greifswald, Greifswald, Germany.

Received: 25 August 2023 Accepted: 25 September 2023 Published online: 10 October 2023

References

- Maryanoff BE, Nortey SO, Gardocki JF et al (1987) Anticonvulsant O-alkyl sulfamates. 2,3:4,5-Bis-O-(1-methylethylidene)-beta-D-fructopyranose sulfamate and related compounds. J Med Chem 30:880–887. https://doi. org/10.1021/jm00388a023
- Young WB, Hopkins MM, Shechter AL et al (2002) Topiramate: a case series study in migraine prophylaxis. Cephalalgia 22:659–663. https://doi. org/10.1046/j.1468-2982.2002.00380.x

- Von Seggern RL, Mannix LK, Adelman JU (2002) Efficacy of topiramate in migraine prophylaxis: a retrospective chart analysis. Headache 42:804–809. https://doi.org/10.1046/j.1526-4610.2002.02184.x
- Pascual J, del Sánchez Rio M, Mateos V et al (2003) Topiramate for patients with refractory migraine: an observational, multicenter study in Spain. Neurologia 18:364–367
- Storey JR, Calder CS, Hart DE et al (2001) Topiramate in migraine prevention: a double-blind, placebo-controlled study. Headache 41:968–975. https://doi.org/10.1046/j.1526-4610.2001.01190.x
- Brandes JL, Saper JR, Diamond M et al (2004) Topiramate for migraine prevention: a randomized controlled trial. Jama 291:965–973. https://doi. org/10.1001/jama.291.8.965
- Silberstein SD (2000) Practice parameter: evidence-based guidelines for migraine headache (an evidence-based review): report of the Quality Standards Subcommittee of the American Academy of Neurology. Neurology 55:754–762. https://doi.org/10.1212/wnl.55.6.754
- Calabresi P, Galletti F, Rossi C et al (2007) Antiepileptic drugs in migraine: from clinical aspects to cellular mechanisms. Trends Pharmacol Sci 28:188–195. https://doi.org/10.1016/j.tips.2007.02.005
- Pietrobon D (2005) Migraine: new molecular mechanisms. Neuroscientist 11:373–386. https://doi.org/10.1177/1073858405275554
- Rogawski MA, Löscher W (2004) The neurobiology of antiepileptic drugs. Nat Rev Neurosci 5:553–564. https://doi.org/10.1038/nrn1430
- Zobdeh F, Ben Kraiem A, Attwood MM et al (2021) Pharmacological treatment of migraine: Drug classes, mechanisms of action, clinical trials and new treatments. Br J Pharmacol 178:4588–4607. https://doi.org/10.1111/ bph.15657
- Storer RJ, Goadsby PJ (2004) Topiramate inhibits trigeminovascular neurons in the cat. Cephalalgia 24:1049–1056. https://doi.org/10.1111/j. 1468-2982.2004.00767.x
- 13. Mula M, Cavanna AE, Monaco F (2006) Psychopharmacology of topiramate: from epilepsy to bipolar disorder. Neuropsychiatr Dis Treat 2:475–488. https://doi.org/10.2147/nedt.2006.2.4.475
- Holland PR, Akerman S, Goadsby PJ (2010) Cortical spreading depression-associated cerebral blood flow changes induced by mechanical stimulation are modulated by AMPA and GABA receptors. Cephalalgia 30:519–527. https://doi.org/10.1111/j.1468-2982.2009.02021.x
- Silberstein SD (2017) Topiramate in migraine prevention: a 2016 perspective. Headache 57:165–178. https://doi.org/10.1111/head.12997
- Hoffmann J, Akerman S, Goadsby PJ (2014) Efficacy and mechanism of anticonvulsant drugs in migraine. Expert Rev Clin Pharmacol 7:191–201. https://doi.org/10.1586/17512433.2014.885835
- Ayata C, Jin H, Kudo C et al (2006) Suppression of cortical spreading depression in migraine prophylaxis. Ann Neurol 59:652–661. https://doi. org/10.1002/ana.20778
- Lampl C, Versijpt J, Amin FM et al (2023) European Headache Federation (EHF) critical re-appraisal and meta-analysis of oral drugs in migraine prevention-part 1: amitriptyline. J Headache Pain 24:39. https://doi.org/ 10.1186/s10194-023-01573-6
- Deligianni CI, Sacco S, Ekizoglu E et al (2023) European Headache Federation (EHF) critical re-appraisal and meta-analysis of oral drugs in migraine prevention-part 2: flunarizine. J Headache Pain 24:128. https://doi.org/10. 1186/s10194-023-01657-3
- Page MJ, McKenzie JE, Bossuyt PM et al (2021) The PRISMA 2020 statement: an updated guideline for reporting systematic reviews. Bmj 372:n71. https://doi.org/10.1136/bmj.n71
- Mulleners WM, McCrory DC, Linde M (2015) Antiepileptics in migraine prophylaxis: an updated Cochrane review. Cephalalgia 35:51–62. https:// doi.org/10.1177/0333102414534325
- 22. Tassorelli C, Diener HC, Dodick DW et al (2018) Guidelines of the international headache society for controlled trials of preventive treatment of chronic migraine in adults. Cephalalgia 38:815–832. https://doi.org/10. 1177/0333102418758283
- Haywood K, Potter R, Froud R et al (2021) Core outcome set for preventive intervention trials in chronic and episodic migraine (COSMIG): an international, consensus-derived and multistakeholder initiative. BMJ Open 11:e043242. https://doi.org/10.1136/bmjopen-2020-043242
- 24. Rücker G, Cates CJ, Schwarzer G (2017) Methods for including information from multi-arm trials in pairwise meta-analysis. Res Synth Methods 8:392–403. https://doi.org/10.1002/jrsm.1259

- Pitre T, Mah J, Helmeczi W et al (2022) Medical treatments for idiopathic pulmonary fibrosis: a systematic review and network meta-analysis. Thorax 77:1243–1250. https://doi.org/10.1136/thoraxjnl-2021-217976
- Siemieniuk RA, Bartoszko JJ, Zeraatkar D et al (2020) Drug treatments for covid-19: living systematic review and network meta-analysis. Bmj 370:m2980. https://doi.org/10.1136/bmj.m2980
- Balduzzi S, Rücker G, Schwarzer G (2019) How to perform a meta-analysis with R: a practical tutorial. Evid Based Ment Health 22:153–160. https:// doi.org/10.1136/ebmental-2019-300117
- Viechtbauer W (2010) Conducting meta-analyses in R with the metafor package. J Stat Softw 36:1–48. https://doi.org/10.18637/jss.v036.i03
- Guyatt GH, Oxman AD, Vist GE et al (2008) GRADE: an emerging consensus on rating quality of evidence and strength of recommendations. Bmj 336:924–926. https://doi.org/10.1136/bmj.39489.470347.AD
- Silberstein SD, Neto W, Schmitt J et al (2004) Topiramate in migraine prevention: results of a large controlled trial. Arch Neurol 61:490–495. https:// doi.org/10.1001/archneur.61.4.490
- Diener HC, Tfelt-Hansen P, Dahlöf C et al (2004) Topiramate in migraine prophylaxis-results from a placebo-controlled trial with propranolol as an active control. J Neurol 251:943–950. https://doi.org/10.1007/ s00415-004-0464-6
- Mei D, Capuano A, Vollono C et al (2004) Topiramate in migraine prophylaxis: a randomised double-blind versus placebo study. Neurol Sci 25:245–250. https://doi.org/10.1007/s10072-004-0350-0
- Silberstein SD, Hulihan J, Karim MR et al (2006) Efficacy and tolerability of topiramate 200 mg/d in the prevention of migraine with/without aura in adults: a randomized, placebo-controlled, double-blind, 12-week pilot study. Clin Ther 28:1002–1011. https://doi.org/10.1016/j.clinthera.2006.07. 003
- Diener HC, Bussone G, Van Oene JC et al (2007) Topiramate reduces headache days in chronic migraine: a randomized, double-blind, placebocontrolled study. Cephalalgia 27:814–823. https://doi.org/10.1111/j.1468-2982.2007.01326.x
- Silberstein SD, Lipton RB, Dodick DW et al (2007) Efficacy and safety of topiramate for the treatment of chronic migraine: a randomized, doubleblind, placebo-controlled trial. Headache 47:170–180. https://doi.org/10. 1111/j.1526-4610.2006.00684.x
- Silberstein S, Lipton R, Dodick D et al (2009) Topiramate treatment of chronic migraine: a randomized, placebo-controlled trial of quality of life and other efficacy measures. Headache 49:1153–1162. https://doi.org/10. 1111/j.1526-4610.2009.01508.x
- Lipton RB, Silberstein S, Dodick D et al (2011) Topiramate intervention to prevent transformation of episodic migraine: the topiramate INTREPID study. Cephalalgia 31:18–30. https://doi.org/10.1177/0333102410372427
- Lampl C, MaassenVanDenBrink A, Deligianni CI et al (2023) The comparative effectiveness of migraine preventive drugs: a systematic review and network meta-analysis. J Headache Pain 24:56. https://doi.org/10.1186/ s10194-023-01594-1
- Linde M, Mulleners WM, Chronicle EP et al (2013) Topiramate for the prophylaxis of episodic migraine in adults. Cochrane Database Syst Rev 2013:Cd010610. https://doi.org/10.1002/14651858.Cd010610
- Veroniki AA, Cogo E, Rios P et al (2017) Comparative safety of antiepileptic drugs during pregnancy: a systematic review and network meta-analysis of congenital malformations and prenatal outcomes. BMC Med 15:95. https://doi.org/10.1186/s12916-017-0845-1
- Bjørk MH, Zoega H, Leinonen MK et al (2022) Association of prenatal exposure to antiseizure medication with risk of autism and intellectual disability. JAMA Neurol 79:672–681. https://doi.org/10.1001/jamaneurol. 2022.1269
- 42. Lazorwitz A, Pena M, Sheeder J et al (2022) Effect of topiramate on serum etonogestrel concentrations among contraceptive implant users. Obstet Gynecol 139:579–587. https://doi.org/10.1097/aog.000000000004697
- European Medicines Agency. PRAC recommendation. Topiramate. Available at: https://www.ema.europa.eu/en/medicines/human/referrals/topir amate. Accessed on Monday 11th, 2023.
- 44. Rothrock JF, Adams AM, Lipton RB et al (2019) FORWARD study: evaluating the comparative effectiveness of OnabotulinumtoxinA and Topiramate for headache prevention in adults with chronic migraine. Headache 59:1700–1713. https://doi.org/10.1111/head.13653
- Reuter U, Ehrlich M, Gendolla A et al (2022) Erenumab versus topiramate for the prevention of migraine - a randomised, double-blind,

active-controlled phase 4 trial. Cephalalgia 42:108–118. https://doi.org/ 10.1177/03331024211053571

- Chowdhury D, Bansal L, Duggal A et al (2022) TOP-PRO study: A randomized double-blind controlled trial of topiramate versus propranolol for prevention of chronic migraine. Cephalalgia 42:396–408. https://doi.org/ 10.1177/03331024211047454
- 47. Dodick DW, Freitag F, Banks J, CAPSS-277 Investigator Group et al (2009) Topiramate versus amitriptyline in migraine prevention: a 26-week, multicenter, randomized, double-blind, double-dummy, parallel-group noninferiority trial in adult migraineurs. Clin Ther 31:542–59. https://doi. org/10.1016/j.clinthera.2009.03.020
- Keskinbora K, Aydinli I (2008) A double-blind randomized controlled trial of topiramate and amitriptyline either alone or in combination for the prevention of migraine. Clin Neurol Neurosurg 110:979–984. https://doi. org/10.1016/j.clineuro.2008.05.025
- 49. Lai KL, Niddam DM, Fuh JL et al (2017) Flunarizine versus topiramate for chronic migraine prophylaxis: a randomized trial. Acta Neurol Scand 135:476–483. https://doi.org/10.1111/ane.12626
- Luo N, Di W, Zhang A et al (2012) A randomized, one-year clinical trial comparing the efficacy of topiramate, flunarizine, and a combination of flunarizine and topiramate in migraine prophylaxis. Pain Med 13:80–86. https://doi.org/10.1111/j.1526-4637.2011.01295.x
- Mohammadianinejad SE, Abbasi V, Sajedi SA, Majdinasab N, Abdollahi F, Hajmanouchehri R, Faraji A (2011) Zonisamide versus topiramate in migraine prophylaxis: a double-blind randomized clinical trial. Clin Neuropharmacol 34:174–177. https://doi.org/10.1097/WNF.0b013e3182 25140c
- 52. Overeem LH, Raffaelli B, Mecklenburg J et al (2021) Indirect comparison of Topiramate and Monoclonal antibodies against CGRP or its receptor for the prophylaxis of episodic migraine: a systematic review with meta-analysis. CNS Drugs 35:805–820. https://doi.org/10.1007/s40263-021-00834-9
- Frank F, Ulmer H, Sidoroff V et al (2021) CGRP-antibodies, topiramate and botulinum toxin type A in episodic and chronic migraine: A systematic review and meta-analysis. Cephalalgia 41:1222–1239. https://doi.org/10. 1177/03331024211018137
- Schytz HW, Amin FM, Jensen RH et al (2021) Reference programme: diagnosis and treatment of headache disorders and facial pain Danish headache society 3rd edition, 2020. J Headache Pain 22:22. https://doi. org/10.1186/s10194-021-01228-4
- Rapoport A, Mauskop A, Diener HC et al (2006) Long-term migraine prevention with topiramate: open-label extension of pivotal trials. Headache 46:1151–1160. https://doi.org/10.1111/j.1526-4610.2006.00506.x
- Diener HC, Agosti R, Allais G et al (2007) Cessation versus continuation of 6-month migraine preventive therapy with topiramate (PROMPT): a randomised, double-blind, placebo-controlled trial. Lancet Neurol 6:1054–1062. https://doi.org/10.1016/s1474-4422(07)70272-7
- García-Azorin D, Santos-Lasaosa S, Gago-Veiga AB et al (2019) Real world preventative drug management of migraine among Spanish neurologists. J Headache Pain 20:19. https://doi.org/10.1186/s10194-019-0971-6

Publisher's Note

Springer Nature remains neutral with regard to jurisdictional claims in published maps and institutional affiliations.

Ready to submit your research? Choose BMC and benefit from:

- fast, convenient online submission
- thorough peer review by experienced researchers in your field
- rapid publication on acceptance
- support for research data, including large and complex data types
- gold Open Access which fosters wider collaboration and increased citations
- maximum visibility for your research: over 100M website views per year

At BMC, research is always in progress.

Learn more biomedcentral.com/submissions

