RESEARCH

Open Access

The temporal trend of placebo response in migraine prevention from 1990 to 2021: a systematic literature review and meta-analysis with regression

Stewart J. Tepper^{1*}, Jessica Cirillo², Edward Kim², Gil L'Italien², Julie M. Tweedie², Kunal Lodaya³, Dushon Riley³, Farah Pathan³, Nicholas Antaki³, Brian H. Nathanson⁴ and Peter McAllister⁵

Abstract

Background Migraine affects 1.1 billion people globally and is the second leading cause of disability worldwide. In clinical trials, treatment efficacy is evaluated by comparing the differential responses in the treatment and placebo arms. Although placebo response in preventive migraine trials has been studied, there is limited research examining temporal trends. This study evaluates the trend of placebo response over thirty years in migraine prevention trials and investigates the association of potential confounders, such as patient, treatment, and study characteristics on placebo response using meta-analysis with regression.

Methods We conducted literature searches from January 1990 to August 2021 in bibliographical databases (PubMed, Cochrane Library, and EMBASE). Studies were selected according to PICOS criteria and included randomized, double-blind, placebo-controlled trials evaluating preventive migraine treatments in adult patients diagnosed with episodic or chronic migraine, with or without aura. The protocol was registered with PROSPERO (CRD42021271732). Migraine efficacy outcomes included were either continuous (e.g., monthly migraine days) or dichotomous (e.g., \geq 50% responder rate (yes/no)). We assessed the correlation of the change in outcome from baseline in the placebo arm, with the year of publication. The relationship between placebo response and year of publication was also assessed after accounting to confounders.

Results A total of 907 studies were identified, and 83 were found eligible. For the continuous outcomes, the change from baseline in mean placebo response showed an increase over the years (rho = 0.32, p = 0.006). The multivariable regression analysis also showed an overall increase in placebo response over the years. The correlation analysis of dichotomous responses showed no significant linear trend between publication year and mean placebo response (rho = 0.08, p = 0.596). Placebo response also varied by route of administration.

Conclusion Placebo response increased over the past 30 years in migraine preventive trials. This phenomenon should be considered when designing clinical trials and conducting meta-analyses.

Keywords Migraine, Placebo response, Preventive treatment, Temporal trend, Meta-analysis, Systematic literature review

*Correspondence: Stewart J. Tepper sjtepper@gmail.com Full list of author information is available at the end of the article



© The Author(s) 2023. **Open Access** This article is licensed under a Creative Commons Attribution 4.0 International License, which permits use, sharing, adaptation, distribution and reproduction in any medium or format, as long as you give appropriate credit to the original author(s) and the source, provide a link to the Creative Commons licence, and indicate if changes were made. The images or other third party material in this article are included in the article's Creative Commons licence, unless indicated otherwise in a credit line to the material. If material is not included in the article's Creative Commons licence and your intended use is not permitted by statutory regulation or exceeds the permitted use, you will need to obtain permission directly from the copyright holder. To view a copy of this licence, visit http://creativecommons.org/ficenses/by/4.0/. The Creative Commons Public Domain Dedication waiver (http://creativecommons.org/publicdomain/zero/1.0/) applies to the data made available in this article, unless otherwise stated in a credit line to the data.

Background

Migraine affects approximately 1.1 billion people globally and is the second leading cause of disability worldwide [1]. Migraine is a debilitating neurological condition affecting 18% of the individuals in the United States [2, 3]. Treatments evolved over time, from the use of betablockers and amitriptyline to the recent emergence of anti-calcitonin gene-related peptide (CGRP) therapies as both acute and/or preventive treatments [4-6]. In randomized controlled trials (RCTs), treatment efficacy is evaluated by comparing the differential responses of the treatment and placebo arms (specific treatment effect). "Placebo response" in analgesia refers to improvement in pain symptoms from a psychological effect, and consists of all factors related to analgesia in the placebo arm of a clinical trial, which are initiated and maintained by expectations of symptom change and changes in emotions or motivation of a patient. Several types of placebo responses are driven by different mechanisms depending on the specific context the placebo is administered, such as route of administration [7, 8]. Moreover, recent failures of clinical trials of analgesics for treating neuropathic pain symptoms have led to speculation about the underlying reasons, and increasing placebo responses is one of them [9]. Placebo response have increased considerably over the years, but drug responses have remained stable, leading to decreased treatment effect.

Research indicates increasing placebo response and decreasing treatment effect size over the years in neuropathic pain and schizophrenia [8, 10]. Since most trials for neurological conditions use subjective patientreported outcomes, they are especially sensitive to placebo response [11, 12]. Degree of response to placebo in migraine studies shows a significant association with the percent of placebo responders [13], and the route of administration and type of treatment affect placebo response. Other studies reported placebo response for specific migraine treatments such as CGRP antibodies. Forbes et al., evaluated contextual treatment effects of CGRP antibodies in adults with episodic migraine (EM) and chronic migraine (CM), and found that approximately 66% of the reduction in migraine days is due to contextual or placebo effects. However, there are limited comprehensive literature reviews and meta-analyses (MAs) that specifically examined placebo response over years in migraine prevention trials, especially since efficacy outcomes reported in migraine RCT evolved over years, and these changes may have affected the temporal trends in placebo response [13, 14]. Additionally, previous MAs did not adequately assess potential confounders affecting placebo response in all migraine types [13, 14]. Addressing these gaps may improve design of clinical trials and affect clinical practice. This study aims to evaluate placebo response over the years in migraine prevention, and examine the association of potential confounders on placebo response to address this knowledge gap using a meta-analysis with regression.

Methods

Literature search

We conducted a systematic comprehensive literature review from January 1990 to August 2021 in three bibliographical databases: PubMed (08/15/2021), Cochrane Library (08/13/2021), and EMBASE (08/06/2021), using a combination of search terms indicating trial design, migraine, prophylaxis treatment, and placebo (Additional files 1 and 2). Search keywords included "randomized controlled trials", "placebo", "migraine", "prevention" and their derivatives. To align with the International Classification of Headache Disorders (ICHD) first published in 1988 (now known as the ICHD-1), we chose to assess placebo response from 1990 to 2021. PubMed, Cochrane Library, and EMBASE index peer-reviewed literature and are amongst the top three research databases with special focus on healthcare and medicine. These are the most widely used and contain the highest number of published articles as well, hence our choice of databases for the review. We also reviewed the studies cited in two previously published meta-analyses and comprehensive reviews evaluating placebo response in migraine prophylaxis trials (Meissner, 2013; Evans, 2021) [13, 15]. The study protocol was registered with the International Prospective Register of Systematic Review Protocols (PROS-PERO), protocol registration number CRD42021271732.

Eligibility criteria and study selection

Filters were applied to limit studies published in English between 1990 and 2021 and, where possible, by trials (Cochrane Library). Studies were selected according to PICOS criteria: population (adults 18 years or older diagnosed with episodic or chronic migraine, diagnosed according to International Classification of Headache Disorders criteria or ICHD criteria), intervention (prophylactic migraine treatments administered orally or via intravenous (IV), intramuscular, or subcutaneous injection), comparison (patients in the intervention group treated with the active drug for migraine prevention; patients in the control group treated with placebo), outcomes (migraine-related efficacy outcomes), and study (randomized, double-blinded, placebo-controlled trials) [16–18]. Studies were required to report at least one migraine-related preventive efficacy outcome. Studies were excluded if they included children or adolescents (<18 years of age) or had mixed population results (such as adolescents and adults), or included patients diagnosed with menstrual migraine, trigeminal autonomic cephalalgias, or non-migraine headache conditions. Studies that reported acute migraine treatment, homeopathic remedies, or preventive treatments other than oral or injectables (such as acupuncture or sham surgery or non-pharmacological treatments) were excluded. Openlabel trials, reviews, observational studies, case series and reports, unpublished studies, non-peer-reviewed studies, and crossover studies (except when the results of the first administration were given separately) were also excluded.

Articles identified in the systematic literature search underwent title and abstract screening by two independent reviewers (FP and NA). The articles included after abstract screening were subject to a full-text review for a second round of detailed evaluation for eligibility and removal of duplicates. Disagreements were resolved through discussion with the entire team of authors or with the intervention of a third reviewer (DR).

Data collection

Relevant data from the remaining eligible full-text articles, including but not limited to study/participant information, treatment characteristics and outcomes, were extracted by two independent reviewers. Data were collected in an Excel database, and then entered independently in Stata/MP 15.1 for Windows (StataCorp LLC, College Station, TX).

This study evaluated eight continuous and eight dichotomous migraine efficacy outcomes. The following continuous outcomes were included by order of preference: monthly migraine days (MMDs), migraine headache days (MHDs) per month, attacks per month, episodes per month, migraine days, attack frequency, headache days per month, and headache days. For dichotomous outcomes, we included the following by order of preference: proportion of patients with a 50% or more decrease in MMDs, MHDs, attack frequency, migraine episodes per month, migraine days, headache attack frequency, headache days, and intensity or duration.

The revised Cochrane risk-of-bias tool (RoB 2) [19] for randomized trials was used by two independent reviewers (FP and NA) to assess risk of bias. The reviewers ranked each bias as "low risk", "some concerns", or "high risk". Disagreements were resolved by discussion among reviewers and, if needed, with the intervention of a third reviewer (DR). The Jadad scale was also used to assess the quality of the randomized controlled trials [20]. The reviewers ranked each study as "low" or "high quality". This study was exempt from institutional review or ethics approval since it is a systematic literature review and meta-analysis, and no individual patients were identified nor was patient consent necessary. We adhered to the Preferred Reporting Items for Systematic Reviews and Meta-Analyses (PRISMA) checklist and guidelines for Page 3 of 18

systematic reviews and meta-analyses, when possible, to report results [21, 22].

Data synthesis and analysis

Data analysis methods were established based on feasibility post data extraction. We measured the correlation between the change in outcome from baseline in the placebo arm and year of publication using Spearman's Rho, such that an increase in placebo response over the years had a positive correlation. Spearman's Rho was recalculated based on the route of administration as a sensitivity analysis. Mean differences in the change in the placebo arms from baseline were calculated by route of administration (oral, injection, intravenous) and the differences between the three groups were evaluated with a one-way analysis of variance (ANOVA). We summarized the characteristics of the studies using medians and interquartile [25th and 75th percentile] ranges for continuous variables and counts and frequencies for categorical variables. When inference tests were conducted, all observations were considered to be independent and identically distributed. When an inference test assumed normality (e.g., the one-way ANOVA), we confirmed normality visually by inspecting histograms. P-values < 0.05 were considered statistically significant and all inference tests were two-tailed.

The relationship between placebo response and year of publication in the placebo arm was also assessed using linear regression with analytic weights based on the sample size of each study (i.e., the weights are inversely proportional to the variance of each study's mean change in placebo response from baseline) [23]. The relationship between year of publication and placebo response was allowed to be non-linear by using restricted cubic splines (if necessary), while adjusting for the mean age, percent female, route of administration, Cochrane RoB, and other study characteristics. A restricted cubic spline models the relationship between year and placebo response as a curve rather than a straight line and each turning point in the curve is called a knot. Knot locations were chosen by percentiles recommended by Harrell et al. [24]. Both a parse model and a model with all potential confounders were derived. In four studies, the percent female in the placebo arm was not reported but the overall percent female was (Aurora 2007, Monfared 2017, Relja 2007, Smith 2020) [25–28]. Similarly, in 4 studies the mean age for the placebo arm was not reported but the overall mean age was reported (Freitag 2008, Monfared 2017, Smith 2020, Steiner 1998) [26, 28-30]. In these cases, we imputed the overall percent female or overall mean age to be the respective placebo arms' values instead of remove the studies from the regression analysis. No

other imputation was conducted. All analyses were performed in Stata/MP 15.1 for Windows (StataCorp LLC, College Station, TX).

Results

Search results

The initial literature search returned 1,455 records. Following removal of duplicates, 907 abstracts were screened by two independent reviewers. Of these, 172 articles were considered relevant for full text review. After the full-text review, 83 articles were excluded (reasons for study exclusion are outlined in the PRISMA flow diagram in Fig. 1). From the 89 studies meeting the PICOS inclusion and exclusion criteria, 83 studies containing at least one preventive outcome were included in this study.

Characteristics of included studies and participants

Out of the 83 studies, continuous and dichotomous data were retrieved from 73 and 52 studies, respectively (one publication [31] reported two separate dichotomous studies). In one study [32], the placebo response was calculated as median and this was transformed to a mean using the method proposed by Hozo [33]. There was an overlap of 43 studies between the two outcomes, 30 studies reported only continuous outcomes, and 10 studies reported only dichotomous outcomes. Study characteristics are shown in Table 1. Studies were published in English between 1996 to 2021, and many were conducted outside the United States. Attack frequency and attacks per month were the more common efficacy measures

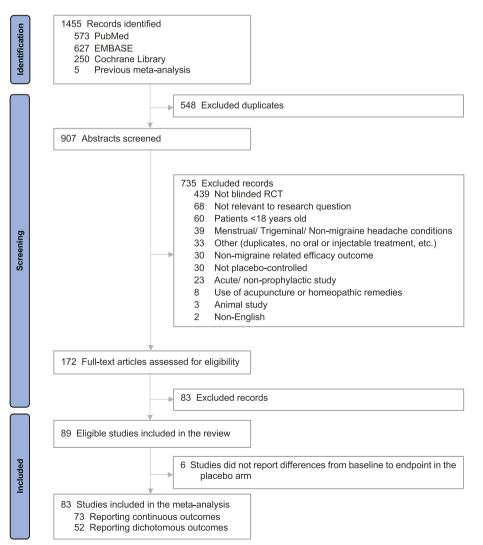


Fig. 1 Final cohort of studies included in the meta-analysis (PRISMA Diagram)

Table 1 Summary of all included studies (n = 83)

Study title	Year	Intervention	Route of Administration	Cochrane Risk of Bias	Outcome Types	Outcome Measure
Abdolahi et al. [34]	2019	ω-3 fatty acids and nano-curcumin	Oral	Low	Continuous	Attack frequency
Anand et al. [35]	2006	Botox A	Injection	Low	Continuous	Attacks per month
Ashina et al. [36]	2020	Eptinezumab	IV	Low	Continuous, Dichoto- mous	MMDs
Aurora et al. [25]	2007	Botox A	Injection	Some concerns	Continuous	Episodes per month
Aurora et al. [37]	2010	Botox A	Injection	Low	Continuous	MMDs
Barrientos & Chana et al. [38]	2003	Botox A	Injection	Low	Continuous	Attacks per month
Bigal et al. [39]	2015	Fremanezumab	Injection	Low	Continuous	Headache days
Bigal et al. [40]	2015	Fremanezumab	Injection	Low	Continuous	Migraine days
Brandes et al. [41]	2004	Montelukast	Oral	Low	Continuous, Dichoto- mous	MMDs, Attack frequenc
Buettner et al. [42]	2015	Simvastatin plus vita- min D3	Oral	Some Concerns	Continuous, Dichoto- mous	Migraine days
Cady et al. [43]	2009	Carisbamate	Oral	Low	Dichotomous	MMDs
Casas et al. [44]	2019	DAO supplement	Oral	Some concerns	Continuous	Attacks per month
Chankrachang et al. [45]	2011	Botox A	Injection	Low	Continuous	Attacks per month
Croop et al.[46]	2021	Rimegepant	Oral	Low	Continuous, Dichoto- mous	MMDs
Detke et al. [47]	2018	Galcanezumab	Injection	Low	Continuous, Dichoto- mous	MHDs
Diener et al. [48]	2001	Cyclandelate	Oral	Low	Continuous	MMDs
Diener et al. [49]	2005	MIG-99	Oral	Some concerns	Continuous, Dichoto- mous	Attacks per month, MMDs
Diener et al. [50]	2008	Telmisartan	Oral	High	Continuous, Dichoto- mous	MMDs
Diener et al. [51]	2010	Botox A	Injection	Low	Continuous	Migraine days
Diener et al. [52]	2007	Topiramate	Oral	Low	Continuous, Dichotomous	MMDs
Diener et al. [53]	1996	Cyclandelate	Oral	Some concerns	Dichotomous	Attack frequency
Dodick et al. [54]	2018	Fremanezumab	Injection	Low	Continuous, Dichoto- mous	MMDs
Dodick et al. [55]	2014	Eptinezumab	IV	Low	Continuous, Dichoto- mous	Migraine days, MHDs
Dodick et al. [<mark>56</mark>]	2018	Erenumab	Injection	Low	Continuous	MMDs
Dodick et al. [57]	2014	Galcanezumab	Injection	Low	Continuous Dichotomous	MHDs, Migraine days
Dodick et al. [58]	2019	Eptinezumab	IV	Low	Dichotomous	MMDs
lkind et al. [59]	2006	Botox A	Injection	Some concerns	Continuous	Migraine days
Evers et al. [60]	2004	Botox A	Injection	Low	Dichotomous	MMDs
Ferrari et al. [61]	2019	Fremanezumab	Injection	Low	Continuous, Dichoto- mous	MMDs
Freitag et al. [29]	2008	Botox A	Injection	Low	Continuous, Dichoto- mous	Episodes per month, MMDs
⁻ u et al. [62]	2012	Chinese herbal medi- cine (CXDT-HFG)	Oral	Some concerns	Continuous, Dichoto- mous	Migraine days
Gaul et al. [63]	2015	Vitamin B2, Magne- sium, Coenzyme Q10	Oral	Low	Continuous	MMDs
Goadsby et al. [64]	2017	Erenumab	Injection	Low	Continuous, Dichoto- mous	MMDs
Goadsby et al. [65]	2009	Tonabersat	Oral	Some concerns	Continuous, Dichoto- mous	MMDs, MHDs

Table 1 (continued)

Study title	Year	Intervention	Route of Administration	Cochrane Risk of Bias	Outcome Types	Outcome Measure
Goadsby et al. [66]	2020	Atogepant	Oral	Low	Continuous, Dichotomous	MMDs
Gonçalves et al. [67]	2016	Melatonin, Amitrip- tyline	Oral	Low	Continuous, Dichoto- mous	MHDs
Hajihashemi et al. [68]	2019	CoQ10 and L-carnitine	Oral	Some concerns	Continuous	Attack frequency
Høivik et al. ^b [<mark>31</mark>]	2010	GW274150	NA	Low	Dichotomous	MHDs
Kisler et al. [69]	2019	Duloxetine	Oral	High	Continuous	MMDs
Köseoglu et al. [70]	2008	Magnesium	Oral	High	Continuous	Attacks per month
Lipton et al. [71]	2011	Topiramate	Oral	Low	Continuous	MMDs
Lipton et al. [72]	2020	Eptinezumab	IV	Low	Continuous, Dichoto- mous	MMDs
Lipton et al. [73]	2004	Petasites extract	Oral	Low	Dichotomous	Attack frequency
Magis et al. [74]	2007	Thioctic acid	Oral	Low	Continuous, Dichoto- mous	Attacks per month, Attack frequency
Mei et al. [75]	2004	Topiramate	Oral	High	Continuous, Dichoto- mous	MHDs, MMDs
Millan-Guerrero et al. [76]	2006	Histamine	Injection	Some concerns	Continuous	Attack frequency
Monfared et al. [26]	2017	Melatonin	Oral	Low	Continuous	Attack frequency
Mulleners et al. [77]	2020	Galcanezumab	Injection	Low	Continuous, Dichoto- mous	MHDs
Noruzzadeh et al. [78]	2016	Memantine hydro- chloride	Oral	Low	Continuous	Attacks per month
Ozyalcin et al. [32]	2005	Venlafaxine	Oral	High	Continuous	Headache days
Peikart et al. [79]	1996	Magnesium	Oral	High	Continuous, Dichoto- mous	Migraine days, Attack frequency
Petri et al. [80]	2009	Botox A	Injection	Low	Continuous	Attacks per month
Pfaffenrath et al. [81]	2002	MIG-99	Oral	Low	Continuous, Dichoto- mous	Attacks per month, Attack frequency
Pfaffernath et al. [82]	1996	Magnesium	Oral	High	Dichotomous	Intensity and duration
Pradalier et al. [83]	2001	Magnesium	Oral	Some concerns	Continuous	Attacks per month
Relja et al. ^a [27]	2007	Botox A	Injection	Low	Continuous, Dichoto- mous	Episodes per month, Migraine episodes per month
Reuter et al. [84]	2018	Erenumab	Injection	Low	Continuous, Dichoto- mous	MMDs
Sadeghian et al. [85]	2015	Levetiracetam	Oral	High	Dichotomous	Headache attack frequency
Sakai et al. [<mark>86</mark>]	2020	Galcanezumab	Injection	Low	Continuous, Dichoto- mous	MHDs
Sakai et al. [87]	2021	Fremanezumab	Injection	Low	Continuous, Dichoto- mous	MMDs, Headache Days
Sakai et al. [88]	2021	Fremanezumab	Injection	Low	Continuous, Dichoto- mous	MMDs
Sakai et al. [89]	2019	Erenumab	Injection	Some concerns	Continuous, Dichoto- mous	MMDs
Sandor et al. [90]	2005	CoQ10	Oral	Low	Dichotomous	Attack frequency
Schoenen et al. [91]	1998	Riboflavin	Oral	Low	Continuous, Dichoto- mous	Attacks per month, Attack frequency
Silberstein et al. [92]	2020	Eptinezumab	IV	Low	Continuous, Dichoto- mous	MMDs
Silberstein et al. [93]	2007	Topiramate	Oral	Some concerns	Continuous	MMDs
Silberstein et al. [94]	2006	Topiramate	Oral	Some concerns	Continuous, Dichoto- mous	MMDs

Study title	Year	Intervention	Route of Administration	Cochrane Risk of Bias	Outcome Types	Outcome Measure
Silbertstein et al. [95]	2017	Fremanezumab	Injection	Low	Continuous, Dichoto- mous	MMDs, Headache days
Siniatchkin et al. [96]	1998	Cyclandelate	Oral	High	Continuous	MMDs
Siniatchkin et al. [97]	2007	Metoprolol-CR	Oral	High	Continuous	Attacks per month
Skljarevski et al. [98]	2018	Galcanezumab	Injection	Low	Continuous, Dichoto- mous	MMDs, MHDs
Skljarevski et al. [99]	2018	Galcanezumab	Injection	Low	Continuous, Dichoto- mous	MHDs
Smith et al. [28]	2020	Eptinezumab	IV	Low	Continuous, Dichoto- mous	MMDs
Stauffer et al. [100]	2018	Galcanezumab	Injection	Low	Continuous, Dichoto- mous	MHDs
Steiner et al. [30]	1998	S-fluoxetine	Oral	High	Continuous	Attacks per month
Storey et al. [101]	2001	Topiramate	Oral	Some concerns	Continuous, Dichoto- mous	MMDs
Sun et al. [102]	2016	Erenumab	Injection	Low	Continuous, Dichoto- mous	MMDs
Takeshima et al. [103]	2021	Erenumab	Injection	Low	Continuous, Dichoto- mous	MMDs
Tepper et al. [104]	2017	Erenumab	Injection	Low	Continuous, Dichoto- mous	MMDs
Trapani et al. [105]	2000	Gabapentin	Oral	High	Continuous	Attack frequency
Vahedi et al. [106]	2002	Acetazolamide	Oral	High	Continuous	Attacks per month
Wang et al. [107]	2021	Erenumab	Injection	Low	Continuous, Dichoto- mous	MMDs

Table 1 (continued)

^a Dichotomous outcome only used in sensitivity analysis

^b Two different studies reported in same article

Botox Botulinum toxin, IV Intravenous, MHD Monthly headache day, MMD Monthly migraine day

in the 1990s, whereas, MMDs and MHDs are presently the most common measures in migraine prevention trials. We found that two studies had low quality according to the JADAD scale, and 28 had some concerns or a high risk of bias according to the RoB 2 tool.

Results for continuous outcomes

The analysis of continuous outcomes consisted of 73 studies that enrolled 9,869 patients in the placebo arm. The median number of monthly migraine days at baseline was 8. The median [25th, 75th percentile] age of the patients was 41.0 [38.6, 42.3] years, and 85.9% of the patients were female. The median study duration was 13 [12, 17] weeks (Table 2). The mean study duration was not significantly different over the years with mean (SD) changing from 15.5 (4.0) weeks in the 1990s to 18.2 (11.3) by 2021 (Supplemental Table 1). However, sample size of trials has increased significantly (Supplemental Fig. 1). Additionally, the recent studies tended to have a higher proportion of female patients (77.9% during 1996–2004 vs. 88.0% during 2020–2021), permit the concurrent use of additional preventive migraine medication (15.4% during 1996–2004 vs. 58.3% during 2020–2021), and have a low risk of bias (38.5% during 1996–2004 vs. 100.0% during 2020–2021) (Supplemental Table 1). Studies with injectable and IV placebos became more common in recent years (Supplemental Fig. 2). There was a statistically significant difference in the mean change from baseline in the placebo arm by route of administration, with studies having an IV route showing greater overall placebo response and higher placebo response compared with injections. Mean (SD) change for IV was 4.7 (1.2), injections was 2.2 (1.5) for continuous outcomes (Table 3).

Correlation analysis of placebo response with publication year

The rank order (the lowest value is ranked 1, the second lowest is ranked 2, etc.) of the placebo mean change from baseline is plotted against publication year in Fig. 2. There was a positive correlation, indicating an increase in placebo response over the years (rho=0.32, p=0.006). Sensitivity analysis by route of administration (oral

Variable	Median [25 th , 75 th percentile]/ n (%)	
Sample size of patients	89 [29, 222]	
Study duration (weeks)	13 [12, 17]	
Median improvement from baseline in the placebo arm	1.8 [1.0, 3.0]	
Age	41.0 [38.6, 42.3]	
% Female	85.9% [81.6%, 88.8%]	
Placebo route		
Oral	35 (48.0%)	
Injection	33 (45.2%)	
Intravenous	5 (6.85%)	
Year of publication		
1996 to 2004	13 (17.8%)	
2005 to 2009	17 (23.3%)	
2010 to 2014	7 (9.6%)	
2015 to 2019	24 (32.9%)	
2020 to 2021	12 (16.4%)	
Outcome measure		
Monthly migraine days	33 (45.2%)	
Migraine headache days per month	8 (1.0%)	
Attacks per month	15 (21%)	
Episodes per month	3 (4.1%)	
Migraine days	7 (9.6%)	
Attack frequency	5 (6.9%)	
Headache days per month	0 (0.0%)	
Headache days	2 (2.8%)	
Jadad or Oxford scoring system		
High	71 (97.3%)	
Low	2 (2.7%)	
Cochrane risk of bias		
High	11 (15.1%)	
Some concerns	14 (19.2%)	
Low	48 (65.8%)	
Use of migraine prophylaxis medication		
Yes	27 (37.0%)	
No	40 (57.8%)	
Not reported	6 (8.2)	
Acute medication use permitted		
Yes	69 (94.5%)	
Not reported	4 (5.5%)	

studies and oral/injectable studies) showed similar values (Supplemental Table 2).

Regression analysis of continuous outcomes

Due to missing covariate data, 71 out of the 73 included studies were available for regression modeling. The final regression model adjusted for each study's mean reported

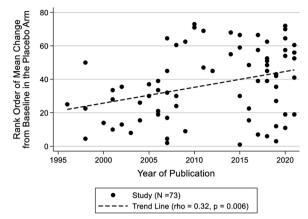


Fig. 2 Change from baseline between mean change in the placebo arm and year of publication

 Table 3
 Mean change from baseline by route of administration

Placebo Route	Mean (SD) Change from Base- line for Continuous Outcomes	P-value
Oral (n = 35)	1.5 (1.5)	
Injection ($n = 33$)	2.2 (1.5)	< 0.001
Intravenous ($n = 5$)	4.7 (1.2)	
Placebo Route	Mean (SD) Change from Baseline for Dichotomous Outcomes	P-value
Oral (n = 23)	26.7% (15.9)	
Injection ($n = 21$)	24.5% (14.0)	0.011
Intravenous ($n = 6$)	45.1% (7.8)	

Abbreviations: SD Standard deviation

age, percent female, route of administration, Cochrane RoB, and year of publication, with each year modeled as a restricted cubic spline with 4 knots. The regression model also weighted the results by sample size of patients in the study. A significant, positive, but non-linear trend between year of publication and placebo response was observed (Fig. 3A). Notably, studies with older patients in the placebo arm had a lower placebo response.

While IV administration was associated with significantly higher placebo response compared to injectable administration, injectable and oral placebos did not differ after multivariable adjustment (Table 4). As an initial sensitivity analysis, we added the variables representing study duration, type of efficacy outcome, and permission to use additional preventive medications, to the original model. No significant change was observed in the relationship between year of publication and placebo response after adjusting for these additional variables (Fig. 3B). Next, as a second sensitivity analysis, studies with "high risk of bias" followed by "high risk or some concerns of bias" were excluded from the model, which

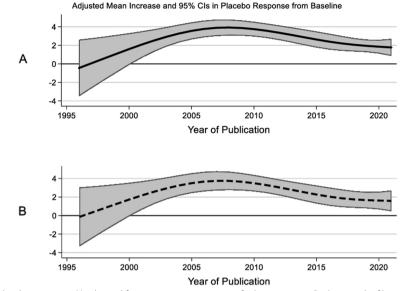


Fig. 3 Mean change in placebo response A) adjusted for patient age, sex, route of administration, Cochrane risk of bias, and year of publication and B) adjusted for study duration, type of efficacy outcome, permission to use other prophylaxis medications along with predictors listed in 'A'

Variable	Coefficient	95% CI	P-value	
Constant	-1021.7	-1783.5 to -259.9	0.009	
Year (Spline Term #1) per year	0.5	0.1 to 0.9	0.009	
Year (Spline Term #2) per year	-1.0	-1.7 to -0.3	0.008	
Year (Spline Term #3) per year	2.2	0.2 to 4.3	0.033	
% Female (per .01 increase)	0.1	-0.0 to 0.1	0.176	
Mean age of patients (per year)	-0.2	-0.3 to -0.0	0.043	
Route of administration				
Injection (reference)	0			
Intravenous	2.3	1.2 to 3.5	< 0.001	
Oral	-0.3	-1.4 to 0.8	0.619	
Cochrane risk of bias				
Low risk (reference)	0			
Some concerns	-2.0	-3.3 to -0.7	0.003	
High risk	-1.0	-3.4 to 1.5	0.428	

 Table 4
 Regression model for continuous outcomes (71 studies)

The spline terms #2 and #3 can be interpreted as changes to the overall slope (presenting as Spline Term #1) at different intervals of year. See Fig. 3 for a visual display of the relationship between Year of Publication and Placebo Response. For the variable Mean Age, the model shows that for every increase of 1 year, the Placebo Response (the difference between the placebo outcome from baseline) decreases by 0.2 units. For Route of Administration, placebos administered intravenously had a mean placebo response that was 2.3 units higher compared to the referent category of Injection route

CI Confidence Interval

also produced similar results as the final regression model (Supplemental Fig. 3), indicating that studies with a high risk or some concerns of bias did not confound the relationship between placebo response and publication year. Additionally, we performed a sensitivity analysis on the studies that had no imputation, and observed a very similar relationship with year of publication and outcome (each spline term for year of publication was similarly statistically significant).

Results for dichotomous outcomes

The analysis of dichotomous outcomes consisted of 52 studies that enrolled 7,913 patients in the placebo arm (Table 5). The median [25th, 75th percentile] age of the patients was 41.1 [39.0, 42.2] years, and 86.2% of the patients were female. The rank order of the mean change from baseline in the placebo arm is plotted against the publication year in Fig. 4. There was no significant correlation between the percent responder rate and year of publication, indicating a lack of a linear trend (rho = 0.08, p = 0.596). Sensitivity analysis by route of administration produced similar results. In the regression analysis of the 52 studies reporting dichotomous responses there was no significant relationship between year of publication and mean placebo response (Table 6). Similar to the continuous outcomes, we performed a sensitivity analysis on the studies with no imputation, and observed a very similar relationship with year of publication and outcome.

Discussion

These analyses found a statistically significant increase in the placebo response in preventive migraine studies from 1990 to 2021 when examining continuous efficacy outcomes. This was observed in the correlation analysis and a series of multivariable regression models. The

Table 5 Characteristics of all studies reporting dichotomous outcomes (n = 52)

Variable	Median [25 th , 75 th Percentile]		
Sample Size	113 [38, 230]		
Study Duration (weeks)	13 [12, 17]		
Age	41.1 [39.0, 42.2]		
% Female	86.2% [81.6%, 88.5%]		
Median Improvement from Baseline in the Placebo Arm	27.2 [16.1, 39.7]		
Placebo Route	N (%)		
Oral	23 (42.3%)		
Injection	22 (40.4%)		
Intravenous	6 (11.5%)		
Unknown	2 (5.8%)		
Cochrane Risk of Bias			
Low	39 (75.0%)		
Some Concerns	8 (15.4%)		
High	5 (9.6%)		
Year of Publication			
1996 to 2004	10 (19.2%)		
2005 to 2009	9 (17.3%)		
2010 to 2014	5 (9.6%)		
2015 to 2019	16 (30.8%)		
2020 to 2021	12 (23.1%)		
Outcome Measure (% responder rate)			
Monthly migraine days	26 (50.0%)		
migraine headache days	11 (21.2%)		
attack frequency	8 (15.4%)		
migraine episodes per month	0 (0.0%)		
migraine days	3 (5.8%)		
headache attack frequency	1 (1.9%)		
headache days	2 (3.9%)		
intensity and duration	1 (1.9%)		

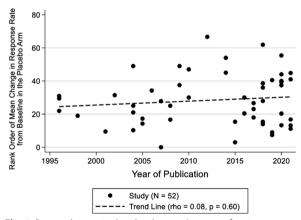


Fig. 4 Responder rate in the placebo arm (percent of patients with ≥ 50% reduction in MMDs, MHDs, attack frequency, migraine episodes per month, migraine days, headache attack frequency, headache days, and intensity or duration) versus year of publication

regression results should be considered more definitive than the correlations given that they are adjusted for the characteristics of each study and the sample size. We also observed that the placebo response significantly varied by route (oral, injectable, and IV), a finding supported in the literature in smaller meta-analyses of migraine prevention studies [13, 108–110]. Moreover, this comprehensive literature review showed that preventive migraine trials have changed over the years. The trials have become larger, are reporting different efficacy outcomes, and are less likely to examine oral medications.

The current results warrant comment in relation to Evans et al. who evaluated the relationship between the degree of placebo response and the difference between drug and placebo in 28 migraine prophylaxis trials in a meta-analysis over a time period similar to our study [13]. Evans et al. only examined the proportion of \geq 50% responders, defined as $a \ge 50\%$ reduction in migraine days/month. After adjusting for a similar set of confounders as this study, they did not find a significant linear relationship between year of publication in placebo response [13]. In our larger analysis of 52 studies incorporating a more diverse group of *dichotomous* outcomes, we also did not find a relationship with year of publication and placebo response. However, when we examined 71 continuous outcome studies and permitted the year to have a non-linear relationship with the placebo response, we found a significant, positive association between year of publication and placebo response. While we found that dichotomous outcomes may not show as much sensitivity to placebo response over the past 30 years compared to continuous outcomes due to low granularity, they may be considered reliable clinical endpoints since they revealed a constant placebo response over the years in this analysis.

In general, more invasive treatments yield higher placebo responses [108]. Our findings confirm this, as we observed placebos administered IV had a significantly greater placebo response than either injectable or oral placebos when including all of the acceptable prespecified continuous outcome measures. Injectable and oral placebos had similar placebo responses after multivariable adjustment, though injectable placebos had a significantly greater unadjusted placebo response than oral placebos among studies with continuous efficacy outcomes. Meissner et al. found that invasive interventions, such as sham acupuncture and sham surgery had higher responder ratios than oral placebos in a metaanalysis of migraine prophylaxis studies, and, similar to our study, also found sham (placebo) injections had similar responses as oral placebos [15]. A meta-analysis by Swerts et al. found placebo responses to oral topiramate and subcutaneous monoclonal antibodies were

Covariate	Coefficient	95% Confidence Interval	P-value
Constant	-244.1	-2103.0 to 1614.9	0.792
Year (per year)	0.2	-0.7 to 1.1	0.682
Age (per year)	-2.4	-4.0 to -0.9	0.003
% Female (per 0.01 increase)	-0.1	-1.0 to 0.7	0.777
Cochrane Level of Bias			
Low (reference)	0		
Some	-9.8	-25.3 to 5.8	0.213
High	-11.0	-35.9 to 13.9	0.377
Route			
Injection (reference)	0		
Oral	6.4	-4.8 to 17.6	0.253
IV	11.5	1.5 to 21.4	0.025

 Table 6
 Regression model for dichotomous outcomes (50 studies)

Abbreviations: IV Intravenous

not statistically different, but were inferior to head injection or IV infusion [108]. In contrast, de Craen et al., in an older meta-analysis of acute migraine treatment trials of sumatriptan, showed a 32.4% response with subcutaneous placebos versus 25.7% with oral placebos [109]. Potential explanations for invasive treatments yielding a higher placebo response in our study include contextual effects due to patient perceptions, medication cost, previous expectations with pain medications, and newness of intervention. Patients consider invasive treatments as "stronger" or more efficient [111]. Higher cost of medications have shown to produce better pain relief compared to discounted medication [112]. Placebo response is typically greater for newer treatments. New medications show a larger placebo response than those established, suggesting enhanced patient expectations with 'modern' medications [113]. It is rather unexpected that the discovery of new migraine prophylaxis treatment in recent years such as CGRP inhibitors did not lead to a sharp increase in placebo effect in our analysis. Patient's expectations can influence the placebo effect as they may have heard about the development of an innovative treatment (e.g., through media) and may believe that it will be effective. However, with passing time and experience with therapy, the strong initial expectations subside [114]. Other factors, such as mode of administration and clinical environment, all contribute to the "contextual effect" [115]. Understanding and controlling for these factors is essential in designing and interpreting clinical trials for migraine prevention treatments. More investigation is needed to explore contextual effects, which may provide an opportunity to adjust the impact of placebo as well as enhance health outcomes by focusing on patient expectations, interaction with provider, setting, and culture.

It is beyond our study's scope to determine why the placebo response was associated with an increase over the past 30 years even after adjusting for route of administration and other potential confounders. However, "unspecific effects" of both increased clinical attention and expectation bias may have played a role. Placebo administration is effectively a non-specific treatment where the intensive contact with the clinical staff can produce symptom improvement, particularly in less severely ill participants [116, 117]. Moreover, patients with more severe symptoms may have had increased expectations of symptom relief over the years. Sanders et al. found that greater pain sensitivity may manifest as greater expectations of and need for pain relief [118]. Heightened expectations tend to nullify differences between treatment and placebo analgesia [118]. Since patient-reported outcomes are subjective especially in conditions such as pain, placebo response is less avoidable compared to biomarker-based outcomes [11]. Also, as previously stated, increased placebo responses over the past 30 years is a phenomenon observed in other therapeutic areas, which warrants further study.

From our multivariable analyses, we observed a steady increase in placebo response up until the mid 2000s, when the association thereafter essentially plateaued. This non-linear relationship could be an artefact of the data or could truly reflect real changes in the studies known to have happened during this time [119, 120]. Our systematic literature review shows that older studies tended to use outcomes such as "migraine attacks/episodes" which are infrequently reported in the past decade. In 2008, the International Headache Society (IHS)

Clinical Trials Standing Committee published the first edition of the Guidelines for controlled trials of prophylactic treatment of chronic migraine in adults to assist in the design of well-controlled clinical trials [120]. Some recommendations were 1) to include a baseline observation period of at least 1 month, 2) to ensure a treatment period of at least 3 months, 3) question subjects and investigators at the end of the trial regarding their opinion as to what treatment group (active or placebo) the subject was assigned to during the study, 4) randomization of subjects in relatively small blocks, and 5) regular follow-up of subjects to determine eligibility, ensure compliance, and monitor for adverse events; all of which could decrease placebo response. Therefore, the reduction in placebo response after 2008 could be due to implementation of these guidelines. Placebo response may have also stabilized in recent years because of improved symptom reporting by patients using electronic diaries. Research suggests patients who are not proficient at discerning and reporting their own symptoms demonstrate a high placebo response attributable to inaccurate reporting of symptom intensity [13].

The goal of all therapeutic trials should be to minimize the placebo effect in clinical trials, while maximizing its effect in clinical practice [121]. Newer clinical trial designs may better control placebo response. For example, a sequential parallel comparative design study (SPCD) conducted in two phases may eliminate high placebo responders. In the first phase, the randomization between the active treatment and placebo are unbalanced in favor of placebo. In the second phase, placebo non-responders are re-randomized to either active treatment or placebo. At the end of the trial, data from both phases are pooled for final analysis. The drawback, however, is that it represents a more complex and time intensive study design [121, 122]. A placebo run-in phase is another method to minimize the placebo response, but care should be taken when implementing this solution, as it requires a larger sample size, an additional study phase, and its clinical usefulness has been debated [13, 121]. Another solution would be training to improve symptom reporting [13]. Patient expectation bias can be minimized through training, such as Placebo Response Reduction Training [13]. Considering that sophisticated structures of RCTs may not accurately reflect real-world clinical needs, particularly in chronic conditions, where the effects of treatment may take longer to manifest, it is important to develop solutions that evolve beyond meta-analyses and systematic reviews. The narrowing of the gap between active substance and placebo further necessitates the focus on developing innovative techniques that are better suited to evaluating the effectiveness of different treatments. In context of healthcare research, quantum computing may offer new opportunities to identify patterns and relationships that are not readily apparent with traditional methods and address the issue of placebo response [123, 124]. In situations where direct comparisons and network meta-analyses are not feasible, alternative methods such as unanchored simulated treatment comparisons can be utilized for synthesizing evidence on comparative effectiveness and help accelerate the development of new and more effective treatments for a range of diseases [125].

The clinical implications of an increasing placebo response over the years in migraine RCTs are both subtle and profound. An increased placebo response leads to decreased efficacy differences between placebo and treatment, and so larger sample sizes are needed when designing a clinical trial [126]. This ultimately increases RCT cost and time to completion [127, 128]. Also, if power calculations are based on results from older studies, an RCT may be inadvertently underpowered for a contemporary population. Additionally, increasing temporal trends in placebo response may bias future meta-analyses intended to compare the effectiveness of preventive migraine medications when the time span of included trials is large, as the same treatment may appear "better" among older studies. Hence, further characterization of placebo response based on study characteristics is warranted. Placebo response also has implications in clinical practice. Considering ethical approaches, physicians can enhance and strengthen the effectiveness of medical treatments by using placebo as an additive effect or supplement to active treatment [129]. However, placebo medications should be used with caution, due to masking and potentially delaying the treatment of medical conditions [130]. Although our study focuses on pharmacological interventions in preventive migraine, patients receiving behavioral interventions such as relaxation training or cognitive behavioral therapy, and non-pharmacological interventions such as sham acupuncture or surgery may also experience placebo responses. It has been established that the context and meaning of a placebo therapy are more important than the placebo vehicle itself [131]. However, the context and meaning of different therapies for migraine treatment can differ considerably. For example, patients could have higher expectations from treatments such as acupuncture or surgery because of the more elaborate and impressive treatment rituals [132]. Placebo response can also be enhanced due to high expectations from newer treatments such as cognitive behavioral therapy [114]. More studies are warranted to study changing patient expectations and placebo response in non-pharmacological treatments, which may enhance treatment of migraine symptoms.

While our study's strengths include the large number of clinical trials analyzed, the detailed data abstraction, and its advanced statistical methods, it does have some limitations. First, as with any literature review and metaanalysis, only articles published in English were included. Clinical trials failing to meet their primary efficacy endpoint may go unpublished [133], and so the true placebo response in migraine preventive trials may be underestimated. Although we adjusted for many predictors used in other studies such as study duration and route of administration, unmeasured confounding due to exclusion of pediatric patients, lack of diversity in sex, age, and lack of information on other demographics (e.g., race, ethnicity, socio-economic status) may bias the observed relationship between year of publications and placebo response. Consequently, a future study adjusting for additional study characteristics may produce different findings. Although the scope of our current study did not differentiate between the types of migraine (episodic or chronic with or without aura) a prior study found similar contextual effect in episodic, chronic, and combined population for IV and injectable treatments [115]. Finally, cross-over studies meeting the inclusion criteria often did not provide results for the first treatment phase and were thus excluded, which may have limited the data available for analysis in our study.

Conclusions

In this review examining placebo response over the past 30 years in migraine prophylaxis, we found a statistically significant increase in the placebo response in preventive migraine trials from 1990 to 2021. The increase was not constant over the years or detectable when the outcome was reported as a dichotomous variable, which highlights the nuanced relationship between placebo response and year of publication. This study found that different sources of heterogeneity, such as route of administration and patient characteristics, affect placebo response. Meta-analyses and studies assessing therapeutic gain using the differential responses between treatment and placebo arms in migraine studies may be biased given the variable placebo response over the years observed in our findings. Hence, future studies should account for placebo response over the years in their analysis and clinical trials could incorporate placebo run-in periods, adjust for placebo response trends, and account for patient and study characteristics in their analyses.

Abbreviations

CGRP	Calcitonin Gene-Related Peptide
RCT	Randomized Controlled Trial
MA	Meta-Analysis
PICOS	Population, Intervention, Comparison, Outcomes, and Study
IV	Intravenous

 MMD
 Monthly Migraine Day

 MHD
 Monthly Headache Day

 RoB
 Risk of Bias

 PRISMA
 Preferred Reporting Items for Systematic Reviews and Meta-Analyses

 Botox
 Botulinum toxin

Supplementary Information

The online version contains supplementary material available at https://doi.org/10.1186/s10194-023-01587-0.

Additional file 1. Search terms used in the PubMed database.

Additional file 2. Search terms used in the EMBASE database.

Additional file 3: Supplemental Table 1. Select variables stratified by year of publication for studies reporting continuous outcomes. Supplemental Table 2. Sensitivity analysis of continuous outcomes by the route of administration. Supplemental Table 3. Cochrane risk-of-bias tool for randomized trials. Supplemental Figure 1. Mean study sample size over time for studies reporting continuous outcomes. Supplemental Figure 2. Placebo route over time among eligible studies reporting continuous outcomes. Supplemental Figure 3. Adjusted mean change in placebo response from baseline on studies with A) low risk and some concern of bias and B) only low risk of bias.

Authors' contributions

SJT, PM, JC, EK, GL, and JMT were involved in conception and study design. KL, DR, NA, FP, and BN were involved with data collection, analysis, and interpretation of data. All authors were involved in manuscript writing and responsible for the decision to submit the manuscript for publication. All author(s) read and approved the final manuscript.

Funding

This study was funded by Biohaven Pharmaceuticals which was acquired by Pfizer in October 2022.

Availability of data and materials

The dataset analyzed during the current study are available from the corresponding author on reasonable request.

Declarations

Ethics approval and consent to participate Not applicable.

Consent for publication

Not applicable.

Competing interests

S. J. Tepper reports grants for research (no personal compensation) from Allergan/Abbvie, Amgen, Eli Lilly, Lundbeck, Neurolief, Novartis, Satsuma, and Zosano; consultant and/or advisory Boards (honoraria) from Aeon, Allergan/ Abbvie, Alphasights, Amgen, Aruene, Atheneum, Axsome Therapeutics, Becker Pharmaceutical Consulting, BioDelivery Sciences International, Biohaven, ClearView Healthcare Partners, CoolTech, CRG, Currax, Decision Resources, Defined Health, DRG, Eli Lilly, ExpertConnect, FCB Health, Fenix, GLG, Guidepoint Global, Health Advances, Health Science Communications, HMP Communications, Impel, InteractiveForums, Keyquest, Krog and Partners, Lundbeck, M3 Global Research, Magnolia Innovation, MJH Holdings, Neurolief, Novartis, P Value Communications, Pain Insights, Inc, Palion Medical, Pulmatrix, Putnam Associates, SAI MedPartners, Satsuma, Slingshot Insights, Spherix Global Insights, Strategy Inc, System Analytic, Taylor and Francis, Teva, Theranica, Tremeau, Trinity Partners, Unity HA, XOC, and Zosano, salary from Dartmouth-Hitchcock Medical Center and Thomas Jefferson University, and. Continuing Medical Education (CME) honoraria from American Academy of Neurology, American Headache Society, Annenberg Center for Health Sciences, Catamount Medical Education, Diamond Headache Clinic, Forefront Collaborative, Haymarket Medical Education, Medical Education Speakers

Network, Medical Learning Institute Peerview, Migraine Association of Ireland, Miller Medical Education, National Association for Continuing Education, North American Center for CME, The Ohio State University, Physicians' Education Resource, PlatformQ Education, Primed, Texas Neurological Society, Vindico Medical Education, and WebMD/Medscape.

G. L'Italien, is an employee and shareholder of Biohaven Pharmaceuticals. J. Cirillo, E. Kim, and J. M. Tweedie were employees and shareholders of Biohaven Pharmaceuticals at the time of study and manuscript completion. J. Cirillo and J. M. Tweedie are now employees of Pfizer.

K. Lodaya, F. Pathan, and N. Antaki are employees of Boston Strategic Partners, Inc., which received funding to support the analysis and manuscript development from Biohaven Pharmaceuticals, which was acquired by Pfizer in October 2022.

D. Riley was an employee of Boston Strategic Partners, Inc. at the time of this study.

B. H. Nathanson's company (OptiStatim, LLC) received a consulting fee for data analysis from Boston Strategic Partners, Inc.

P. McAllister reports research support from Abbvie, Amgen, Biohaven, Lilly, Lundbeck and Teva, consultant/advisory boards for Abbvie, Biohaven, Impel, BDSI, ANI, Lilly, Teva and Lundbeck.

Author details

¹Geisel School of Medicine at Dartmouth, Dartmouth Headache Clinic, Hanover, NH, USA. ²Biohaven Pharmaceuticals, New Haven, CT, USA. ³Boston Strategic Partners Inc, 4 Wellington St., Suite 3, Boston, MA, USA. ⁴OptiStatim, LLC, PO Box 60844, Longmeadow, MA, USA. ⁵New England Institute for Neurology and Headache, Stamford, CT, USA.

Received: 9 January 2023 Accepted: 26 April 2023 Published online: 16 May 2023

References

- Safiri S, Pourfathi H, Eagan A, Mansournia MA, Khodayari MT, Sullman MJM, Kaufman J, Collins G, Dai H, Bragazzi NL, Kolahi AA (2022) Global, regional, and national burden of migraine in 204 countries and territories, 1990 to 2019. Pain 163(2):e293–e309. https://doi.org/10.1097/j. pain.00000000002275
- Steiner TJ, Stovner LJ, Jensen R, Uluduz D, Katsarava Z, on behalf of Lifting The Burden: the Global Campaign against H (2020) Migraine remains second among the world's causes of disability, and first among young women: findings from GBD2019. J Headache Pain 21(1):137. https://doi.org/10.1186/s10194-020-01208-0
- GBD Results. Institute for Health Metrics and Evaluation. https://ghdx. healthdata.org/gbd-results-tool?params=gbd-api-2019-permalink/ 22d7fb91623a1231780139d1cf7a6e9a. Accessed 3 May 2022
- Mohanty D, Lippmann S (2020) CGRP Inhibitors for Migraine. Innov Clin Neurosci 17(4–6):39–40
- Frediani F (2018) The evolution of migraine therapy: a new concept of care. Neurol Sci 39(Suppl 1):1–2. https://doi.org/10.1007/ s10072-018-3406-2
- Caronna E, Starling AJ (2021) Update on Calcitonin Gene-Related Peptide Antagonism in the Treatment of Migraine. Neurol Clin 39(1):1–19
- Price DD, Finniss DG, Benedetti F (2008) A comprehensive review of the placebo effect: recent advances and current thought. Annu Rev Psychol 59:565–590
- Tuttle AH, Tohyama S, Ramsay T, Kimmelman J, Schweinhardt P, Bennett GJ, Mogil JS (2015) Increasing placebo responses over time in U.S. clinical trials of neuropathic pain. Pain 156(12):2616–2626. https://doi.org/ 10.1097/j.pain.0000000000333
- Katz J, Finnerup NB, Dworkin RH (2008) Clinical trial outcome in neuropathic pain: relationship to study characteristics. Neurology 70(4):263– 272. https://doi.org/10.1212/01.WNL.0000275528.01263.6c
- Gopalakrishnan M, Zhu H, Farchione TR, Mathis M, Mehta M, Uppoor R, Younis I (2020) The Trend of Increasing Placebo Response and Decreasing Treatment Effect in Schizophrenia Trials Continues: An Update From the US Food and Drug Administration. J Clin Psychiatry 81 (2). https:// doi.org/10.4088/JCP.19r12960
- 11. Vollert J, Cook NR, Kaptchuk TJ, Sehra ST, Tobias DK, Hall KT (2020) Assessment of Placebo Response in Objective and Subjective Outcome

Measures in Rheumatoid Arthritis Clinical Trials. JAMA Netw Open 3(9):e2013196. https://doi.org/10.1001/jamanetworkopen.2020.13196

- Wartolowska KA, Feakins BG, Collins GS, Cook J, Judge A, Rombach I, Dean BJF, Smith JA, Carr AJ (2016) The magnitude and temporal changes of response in the placebo arm of surgical randomized controlled trials: a systematic review and meta-analysis. Trials 17(1):589. https://doi.org/10.1186/s13063-016-1720-7
- Evans K, Romero H, Spierings EL, Katz N (2021) The relation between the placebo response, observed treatment effect, and failure to meet primary endpoint: A systematic review of clinical trials of preventative pharmacological migraine treatments. Cephalalgia 41(2):247–255. https://doi.org/10.1177/0333102420960020
- 14. Kokoti L, Drellia K, Papadopoulos D, Mitsikostas DD (2020) Placebo and nocebo phenomena in anti- CGRP monoclonal antibody trials for migraine prevention: a meta-analysis. J Neurol 267(4):1158–1170. https://doi.org/10.1007/s00415-019-09673-7
- Meissner K, Fässler M, Rücker G, Kleijnen J, Hróbjartsson A, Schneider A, Antes G, Linde K (2013) Differential effectiveness of placebo treatments: a systematic review of migraine prophylaxis. JAMA Intern Med 173(21):1941–1951. https://doi.org/10.1001/jamainternmed.2013.10391
- Headache Classification Committee of the International Headache Society (IHS) The International Classification of Headache Disorders, 3rd edition (2018). Cephalalgia 38 (1):1–211. https://doi.org/10.1177/03331 02417738202
- 17. The International Classification of Headache Disorders: 2nd edition (2004). Cephalalgia 24 Suppl 1:9–160. https://doi.org/10.1111/j.1468-2982.2003.00824.x
- Classification and diagnostic criteria for headache disorders, cranial neuralgias and facial pain (1988) Headache Classification Committee of the International Headache Society. Cephalalgia 8(Suppl 7):1–96
- Sterne JAC, Savović J, Page MJ, Elbers RG, Blencowe NS, Boutron I, Cates CJ, Cheng HY, Corbett MS, Eldridge SM, Emberson JR, Hernán MA, Hopewell S, Hróbjartsson A, Junqueira DR, Jüni P, Kirkham JJ, Lasserson T, Li T, McAleenan A, Reeves BC, Shepperd S, Shrier I, Stewart LA, Tilling K, White IR, Whiting PF, Higgins JPT (2019) RoB 2: a revised tool for assessing risk of bias in randomised trials. Bmj 366:l4898. https://doi. org/10.1136/bmj.l4898
- Jadad AR, Moore RA, Carroll D, Jenkinson C, Reynolds DJ, Gavaghan DJ, McQuay HJ (1996) Assessing the quality of reports of randomized clinical trials: is blinding necessary? Control Clin Trials 17(1):1–12. https:// doi.org/10.1016/0197-2456(95)00134-4
- Page MJ, McKenzie JE, Bossuyt PM, Boutron I, Hoffmann TC, Mulrow CD, Shamseer L, Tetzlaff JM, Akl EA, Brennan SE, Chou R, Glanville J, Grimshaw JM, Hróbjartsson A, Lalu MM, Li T, Loder EW, Mayo-Wilson E, McDonald S, McGuinness LA, Stewart LA, Thomas J, Tricco AC, Welch VA, Whiting P, Moher D (2021) The PRISMA 2020 statement: an updated guideline for reporting systematic reviews. BMJ 372:n71. https://doi. org/10.1136/bmj.n71
- Liberati A, Altman DG, Tetzlaff J, Mulrow C, Gøtzsche PC, Ioannidis JPA, Clarke M, Devereaux PJ, Kleijnen J, Moher D (2009) The PRISMA statement for reporting systematic reviews and meta-analyses of studies that evaluate healthcare interventions: explanation and elaboration. BMJ 339:b2700. https://doi.org/10.1136/bmj.b2700
- Lee CH, Cook S, Lee JS, Han B (2016) Comparison of Two Meta-Analysis Methods: Inverse-Variance-Weighted Average and Weighted Sum of Z-Scores. Genomics Inform 14(4):173–180. https://doi.org/10.5808/gi. 2016.14.4.173
- 24. Harrell F (2015) Regression Modeling Strategies: With Applications to Linear Models, Logistic and Ordinal Regression, and Survival Analysis. https://doi.org/10.1007/978-3-319-19425-7
- Aurora SK, Gawel M, Brandes JL, Pokta S, Vandenburgh AM (2007) Botulinum toxin type a prophylactic treatment of episodic migraine: a randomized, double-blind, placebo-controlled exploratory study. Headache 47(4):486–499. https://doi.org/10.1111/j.1526-4610.2006.00624.x
- Ebrahimi-Monfared M, Sharafkhah M, Abdolrazaghnejad A, Mohammadbeigi A, Faraji F (2017) Use of melatonin versus valproic acid in prophylaxis of migraine patients: A double-blind randomized clinical trial. Restor Neurol Neurosci 35(4):385–393. https://doi.org/10.3233/ rnn-160704
- 27. Relja M, Poole AC, Schoenen J, Pascual J, Lei X, Thompson C (2007) A multicentre, double-blind, randomized, placebo-controlled, parallel

group study of multiple treatments of botulinum toxin type A (BoNTA) for the prophylaxis of episodic migraine headaches. Cephalalgia 27(6):492–503. https://doi.org/10.1111/j.1468-2982.2007.01315.x

- Smith TR, Janelidze M, Chakhava G, Cady R, Hirman J, Allan B, Pederson S, Smith J, Schaeffler B (2020) Eptinezumab for the Prevention of Episodic Migraine: Sustained Effect Through 1 Year of Treatment in the PROMISE-1 Study. Clin Ther 42(12):2254-2265.e2253. https://doi.org/10. 1016/j.clinthera.2020.11.007
- 29. Freitag FG, Diamond S, Diamond M, Urban G (2008) Botulinum Toxin Type A in the treatment of chronic migraine without medication overuse. Headache 48(2):201–209. https://doi.org/10.1111/j.1526-4610. 2007.00963.x
- Steiner TJ, Ahmed F, Findley LJ, MacGregor EA, Wilkinson M (1998) S-fluoxetine in the prophylaxis of migraine: a phase II double-blind randomized placebo-controlled study. Cephalalgia 18(5):283–286. https:// doi.org/10.1046/j.1468-2982.1998.1805283.x
- Høivik HO, Laurijssens BE, Harnisch LO, Twomey CK, Dixon RM, Kirkham AJ, Williams PM, Wentz AL, Lunnon MW (2010) Lack of efficacy of the selective iNOS inhibitor GW274150 in prophylaxis of migraine headache. Cephalalgia 30(12):1458–1467. https://doi.org/10.1177/03331 02410370875
- 32. Ozyalcin SN, Talu GK, Kiziltan E, Yucel B, Ertas M, Disci R (2005) The efficacy and safety of venlafaxine in the prophylaxis of migraine. Headache 45(2):144–152. https://doi.org/10.1111/j.1526-4610.2005.05029.x
- 33. Hozo SP, Djulbegovic B, Hozo I (2005) Estimating the mean and variance from the median, range, and the size of a sample. BMC Med Res Methodol 5(1):13. https://doi.org/10.1186/1471-2288-5-13
- 34. Abdolahi M, Jafarieh A, Sarraf P, Sedighiyan M, Yousefi A, Tafakhori A, Abdollahi H, Salehinia F, Djalali M (2019) The Neuromodulatory Effects of ω-3 Fatty Acids and Nano-Curcumin on the COX-2/ iNOS Network in Migraines: A Clinical Trial Study from Gene Expression to Clinical Symptoms. Endocr Metab Immune Disord Drug Targets 19(6):874–884. https://doi.org/10.2174/1871530319666190212170140
- 35. Anand KS, Prasad A, Singh MM, Sharma S, Bala K (2006) Botulinum toxin type A in prophylactic treatment of migraine. Am J Ther 13(3):183–187. https://doi.org/10.1097/01.mjt.0000212705.79248.74
- Ashina M, Saper J, Cady R, Schaeffler BA, Biondi DM, Hirman J, Pederson S, Allan B, Smith J (2020) Eptinezumab in episodic migraine: A randomized, double-blind, placebo-controlled study (PROMISE-1). Cephalalgia 40(3):241–254. https://doi.org/10.1177/0333102420905132
- Aurora SK, Dodick DW, Turkel CC, DeGryse RE, Silberstein SD, Lipton RB, Diener HC, Brin MF (2010) OnabotulinumtoxinA for treatment of chronic migraine: results from the double-blind, randomized, placebocontrolled phase of the PREEMPT 1 trial. Cephalalgia 30(7):793–803. https://doi.org/10.1177/0333102410364676
- Barrientos N, Chana P (2003) Botulinum toxin type A in prophylactic treatment of migraine headaches: A preliminary study. J Headache Pain 4(3):146–151. https://doi.org/10.1007/s10194-003-0049-2
- Bigal ME, Edvinsson L, Rapoport AM, Lipton RB, Spierings ELH, Diener HC, Burstein R, Loupe PS, Ma Y, Yang R, Silberstein SD (2015) Safety, tolerability, and efficacy of TEV-48125 for preventive treatment of chronic migraine: A multicentre, randomised, double-blind, placebo-controlled, phase 2b study. Lancet Neurol 14(11):1091–1100. https://doi.org/10. 1016/S1474-4422(15)00245-8
- Bigal ME, Dodick DW, Rapoport AM, Silberstein SD, Ma Y, Yang R, Loupe PS, Burstein R, Newman LC, Lipton RB (2015) Safety, tolerability, and efficacy of TEV-48125 for preventive treatment of high-frequency episodic migraine: a multicentre, randomised, double-blind, placebo-controlled, phase 2b study. Lancet Neurol 14(11):1081–1090. https://doi.org/10. 1016/s1474-4422(15)00249-5
- Brandes JL, Visser WH, Farmer MV, Schuhl AL, Malbecq W, Vrijens F, Lines CR, Reines SA (2004) Montelukast for migraine prophylaxis: a randomized, double-blind, placebo-controlled study. Headache 44(6):581–586. https://doi.org/10.1111/j.1526-4610.2004.446006.x
- Buettner C, Nir RR, Bertisch SM, Bernstein C, Schain A, Mittleman MA, Burstein R (2015) Simvastatin and vitamin D for migraine prevention: A randomized, controlled trial. Ann Neurol 78(6):970–981. https://doi.org/ 10.1002/ana.24534
- 43. Cady RK, Mathew N, Diener HC, Hu P, Haas M, Novak GP (2009) Evaluation of carisbamate for the treatment of migraine in a randomized,

double-blind trial. Headache 49(2):216–226. https://doi.org/10.1111/j. 1526-4610.2008.01326.x

- 44. Izquierdo-Casas J, Comas-Basté O, Latorre-Moratalla ML, Lorente-Gascón M, Duelo A, Soler-Singla L, Vidal-Carou MC (2019) Diamine oxidase (DAO) supplement reduces headache in episodic migraine patients with DAO deficiency: A randomized double-blind trial. Clin Nutr 38(1):152–158. https://doi.org/10.1016/j.clnu.2018.01.013
- 45. Chankrachang S, Arayawichanont A, Poungvarin N, Nidhinandana S, Boonkongchuen P, Towanabut S, Sithinamsuwan P, Kongsaengdao S (2011) Prophylactic botulinum type A toxin complex (Dysport[®]) for migraine without aura. Headache 51(1):52–63. https://doi.org/10. 1111/j.1526-4610.2010.01807.x
- Croop R, Lipton RB, Kudrow D, Stock DA, Kamen L, Conway CM, Stock EG, Coric V, Goadsby PJ (2021) Oral rimegepant for preventive treatment of migraine: a phase 2/3, randomised, double-blind, placebocontrolled trial. Lancet 397(10268):51–60. https://doi.org/10.1016/ s0140-6736(20)32544-7
- Detke HC, Goadsby PJ, Wang S, Friedman DI, Selzler KJ, Aurora SK (2018) Galcanezumab in chronic migraine: The randomized, double-blind, placebo-controlled REGAIN study. Neurology 91(24):e2211–e2221. https://doi.org/10.1212/wnl.00000000006640
- Diener HC, Krupp P, Schmitt T, Steitz G, Milde K, Freytag S (2001) Cyclandelate in the prophylaxis of migraine: a placebo-controlled study. Cephalalgia 21(1):66–70. https://doi.org/10.1046/j.1468-2982.2001. 00153.x
- Diener HC, Pfaffenrath V, Schnitker J, Friede M, Henneicke-Von Zepelin HH (2005) Efficacy and safety of 6.25 mg t.i.d. feverfew CO2-extract (MIG-99) in migraine prevention - A randomized, double-blind, multicentre, placebo-controlled study. Cephalalgia 25(11):1031–1041. https://doi.org/10.1111/j.1468-2982.2005.00950.x
- Diener HC, Gendolla A, Feuersenger A, Evers S, Straube A, Schumacher H, Davidai G (2008) Telmisartan in migraine prophylaxis: a randomized, placebo-controlled trial. Cephalalgia 29(9):921–927. https://doi.org/10. 1111/j.1468-2982.2008.01825.x
- Diener HC, Dodick DW, Aurora SK, Turkel CC, DeGryse RE, Lipton RB, Silberstein SD, Brin MF (2010) OnabotulinumtoxinA for treatment of chronic migraine: results from the double-blind, randomized, placebocontrolled phase of the PREEMPT 2 trial. Cephalalgia 30(7):804–814. https://doi.org/10.1177/0333102410364677
- Diener HC, Bussone G, Van Oene JC, Lahaye M, Schwalen S, Goadsby PJ (2007) Topiramate reduces headache days in chronic migraine: a randomized, double-blind, placebo-controlled study. Cephalalgia 27(7):814–823. https://doi.org/10.1111/j.1468-2982.2007.01326.x
- Diener HC, Föh M, laccarino C, Wessely P, Isler H, Strenge H, Fischer M, Wedekind W, Taneri Z (1996) Cyclandelate in the prophylaxis of migraine: a randomized, parallel, double-blind study in comparison with placebo and propranolol. The Study group. Cephalalgia 16(6):441– 447. https://doi.org/10.1046/j.1468-2982.1996.1606441.x
- Dodick DW, Silberstein SD, Bigal ME, Yeung PP, Goadsby PJ, Blankenbiller T, Grozinski-Wolff M, Yang R, Ma Y, Aycardi E (2018) Effect of Fremanezumab Compared With Placebo for Prevention of Episodic Migraine: A Randomized Clinical Trial. JAMA 319(19):1999–2008. https://doi.org/10. 1001/jama.2018.4853
- 55. Dodick DW, Goadsby PJ, Silberstein SD, Lipton RB, Olesen J, Ashina M, Wilks K, Kudrow D, Kroll R, Kohrman B, Bargar R, Hirman J, Smith J, Wilks K, Kudrow D, Kroll R, Kohrman B, Bargar R, Gerson W, Jagadeesan S, Marcadis I, Maynard J, Saper J, Vatakis N, Winkle P, Patrick K, Daniels S, Haase G, Strout C, Nieto R, Krause R, Omidvar O, Spierings E, Goldstein J, Cady R, Davis M, Chuck L, Backonja M, Koltun W (2014) Safety and efficacy of ALD403, an antibody to calcitonin gene-related peptide, for the prevention of frequent episodic migraine: A randomised, doubleblind, placebo-controlled, exploratory phase 2 trial. Lancet Neurol 13(11):1100–1107. https://doi.org/10.1016/S1474-4422(14)70209-1
- Dodick DW, Ashina M, Brandes JL, Kudrow D, Lanteri-Minet M, Osipova V, Palmer K, Picard H, Mikol DD, Lenz RA (2018) ARISE: A Phase 3 randomized trial of erenumab for episodic migraine. Cephalalgia 38(6):1026–1037. https://doi.org/10.1177/0333102418759786
- 57. Dodick DW, Goadsby PJ, Spierings ELH, Scherer JC, Sweeney SP, Grayzel DS (2014) Safety and efficacy of LY2951742, a monoclonal antibody to calcitonin gene-related peptide, for the prevention of migraine: A

phase 2, randomised, double-blind, placebo-controlled study. Lancet Neurol 13(9):885–892. https://doi.org/10.1016/S1474-4422(14)70128-0

- Dodick DW, Lipton RB, Silberstein S, Goadsby PJ, Biondi D, Hirman J, Cady R, Smith J (2019) Eptinezumab for prevention of chronic migraine: A randomized phase 2b clinical trial. Cephalalgia 39(9):1075–1085. https://doi.org/10.1177/0333102419858355
- Elkind AH, O'Carroll P, Blumenfeld A, DeGryse R, Dimitrova R (2006) A series of three sequential, randomized, controlled studies of repeated treatments with botulinum toxin type A for migraine prophylaxis. J Pain 7(10):688–696. https://doi.org/10.1016/j.jpain.2006.03.002
- Evers S, Vollmer-Haase J, Schwaag S, Rahmann A, Husstedt IW, Frese A (2004) Botulinum toxin A in the prophylactic treatment of migraine - A randomized, double-blind, placebo-controlled study. Cephalalgia 24(10):838–843. https://doi.org/10.1111/j.1468-2982.2004.00754.x
- Ferrari MD, Diener HC, Ning X, Galic M, Cohen JM, Yang R, Mueller M, Ahn AH, Schwartz YC, Grozinski-Wolff M et al (2019) Fremanezumab versus placebo for migraine prevention in patients with documented failure to up to four migraine preventive medication classes (FOCUS): a randomised, double-blind, placebo-controlled, phase 3b trial. Lancet 394(10203):1030–1040. https://doi.org/10.1016/S0140-6736(19)31946-4
- 62. Fu C, Yu L, Zou Y, Cao K, Zhao J, Gong H, Zhang S, Lin A, Dong M, Yang W, Li T, He L, Su F, Wu R, Lin D (2012) Efficacy of Chuanxiong Ding Tong herbal formula granule in the treatment and prophylactic of migraine patients: A randomized, double-blind, multicenter, placebo-controlled trial. Evidence-based Complementary and Alternative Medicine 2012. https://doi.org/10.1155/2012/967968
- Gaul C, Diener HC, Danesch U (2015) Improvement of migraine symptoms with a proprietary supplement containing riboflavin, magnesium and Q10: a randomized, placebo-controlled, double-blind, multicenter trial. J Headache Pain 16:516. https://doi.org/10.1186/ s10194-015-0516-6
- Goadsby PJ, Reuter U, Hallström Y, Broessner G, Bonner JH, Zhang F, Sapra S, Picard H, Mikol DD, Lenz RA (2017) A Controlled Trial of Erenumab for Episodic Migraine. N Engl J Med 377(22):2123–2132. https://doi.org/10.1056/NEJMoa1705848
- Goadsby PJ, Ferrari MD, Csanyi A, Olesen J, Mills JG (2009) Randomized, double-blind, placebo-controlled, proof-of-concept study of the cortical spreading depression inhibiting agent tonabersat in migraine prophylaxis. Cephalalgia 29(7):742–750. https://doi.org/10.1111/j.1468-2982.2008.01804.x
- 66. Goadsby PJ, Dodick DW, Ailani J, Trugman JM, Finnegan M, Lu K, Szegedi A (2020) Safety, tolerability, and efficacy of orally administered atogepant for the prevention of episodic migraine in adults: a doubleblind, randomised phase 2b/3 trial. Lancet Neurol 19(9):727–737. https://doi.org/10.1016/s1474-4422(20)30234-9
- Gonçalves AL, Martini Ferreira A, Ribeiro RT, Zukerman E, Cipolla-Neto J, Peres MF (2016) Randomised clinical trial comparing melatonin 3 mg, amitriptyline 25 mg and placebo for migraine prevention. J Neurol Neurosurg Psychiatry 87(10):1127–1132. https://doi.org/10.1136/ jnnp-2016-313458
- Hajihashemi P, Askari G, Khorvash F, Reza Maracy M, Nourian M (2019) The effects of concurrent Coenzyme Q10, L-carnitine supplementation in migraine prophylaxis: A randomized, placebo-controlled, doubleblind trial. Cephalalgia 39(5):648–654. https://doi.org/10.1177/03331 02418821661
- Kisler LB, Weissman-Fogel I, Coghill RC, Sprecher E, Yarnitsky D, Granovsky Y (2019) Individualization of Migraine Prevention: A Randomized Controlled Trial of Psychophysical-based Prediction of Duloxetine Efficacy. Clin J Pain 35(9):753–765. https://doi.org/10.1097/ ajp.000000000000739
- Köseoglu E, Talaslioglu A, Gönül AS, Kula M (2008) The effects of magnesium prophylaxis in migraine without aura. Magnes Res 21(2):101–108
- Lipton RB, Silberstein S, Dodick D, Cady R, Freitag F, Mathew N, Biondi DM, Ascher S, Olson WH, Hulihan J (2011) Topiramate intervention to prevent transformation of episodic migraine: the topiramate INTREPID study. Cephalalgia 31(1):18–30. https://doi.org/10.1177/0333102410 372427
- Lipton RB, Goadsby PJ, Smith J, Schaeffler BA, Biondi DM, Hirman J, Pederson S, Allan B, Cady R (2020) Efficacy and safety of eptinezumab in patients with chronic migraine: PROMISE-2. Neurology 94(13):e1365– e1377. https://doi.org/10.1212/wnl.00000000009169

- Lipton RB, Göbel H, Einhäupl KM, Wilks K, Mauskop A (2004) Petasites hybridus root (butterbur) is an effective preventive treatment for migraine. Neurology 63(12):2240–2244. https://doi.org/10.1212/01.wnl. 0000147290.68260.11
- Magis D, Ambrosini A, Sándor P, Jacquy J, Laloux P, Schoenen J (2007) A randomized double-blind placebo-controlled trial of thioctic acid in migraine prophylaxis. Headache 47(1):52–57. https://doi.org/10.1111/j. 1526-4610.2006.00626.x
- Mei D, Capuano A, Vollono C, Evangelista M, Ferraro D, Tonali P, Di Trapani G (2004) Topiramate in migraine prophylaxis: a randomised double-blind versus placebo study. Neurol Sci 25(5):245–250. https:// doi.org/10.1007/s10072-004-0350-0
- Millán-Guerrero RO, Isais-Millán R, Benjamín TH, Tene CE (2006) Nalphamethyl histamine safety and efficacy in migraine prophylaxis: phase III study. Can J Neurol Sci 33(2):195–199. https://doi.org/10.1017/s0317 167100004960
- 77. Mulleners WM, Kim BK, Láinez MJA, Lanteri-Minet M, Pozo-Rosich P, Wang S, Tockhorn-Heidenreich A, Aurora SK, Nichols RM, Yunes-Medina L, Detke HC (2020) Safety and efficacy of galcanezumab in patients for whom previous migraine preventive medication from two to four categories had failed (CONQUER): a multicentre, randomised, doubleblind, placebo-controlled, phase 3b trial. Lancet Neurol 19(10):814–825. https://doi.org/10.1016/s1474-4422(20)30279-9
- Noruzzadeh R, Modabbernia A, Aghamollaii V, Ghaffarpour M, Harirchian MH, Salahi S, Nikbakht N, Noruzi N, Tafakhori A (2016) Memantine for Prophylactic Treatment of Migraine Without Aura: A Randomized Double-Blind Placebo-Controlled Study. Headache 56(1):95–103. https://doi.org/10.1111/head.12732
- Peikert A, Wilimzig C, Köhne-Volland R (1996) Prophylaxis of migraine with oral magnesium: results from a prospective, multi-center, placebo-controlled and double-blind randomized study. Cephalalgia 16(4):257–263. https://doi.org/10.1046/j.1468-2982.1996.1604257.x
- Petri S, Tölle T, Straube A, Pfaffenrath V, Stefenelli U, Ceballos-Baumann A (2009) Botulinum toxin as preventive treatment for migraine: a randomized double-blind study. Eur Neurol 62(4):204–211. https://doi.org/ 10.1159/000228987
- Pfaffenrath V, Diener HC, Fischer M, Friede M, Henneicke-Von Zepelin HH (2002) The efficacy and safety of Tanacetum parthenium (feverfew) in migraine prophylaxis - A double-blind, multicentre, randomized placebo-controlled dose-response study. Cephalalgia 22(7):523–532. https://doi.org/10.1046/j.1468-2982.2002.00396.x
- Pfaffenrath V, Wessely P, Meyer C, Isler HR, Evers S, Grotemeyer KH, Taneri Z, Soyka D, Göbel H, Fischer M (1996) Magnesium in the prophylaxis of migraine - A double-blind, placebo-controlled study. Cephalalgia 16(6):436–440. https://doi.org/10.1046/j.1468-2982.1996.1606436.x
- Pradalier A, Bakouche P, Baudesson G, Delage A, Cornaille-Lafage G, Launay JM, Biason P (2001) Failure of omega-3 polyunsaturated fatty acids in prevention of migraine: a double-blind study versus placebo. Cephalalgia 21(8):818–822. https://doi.org/10.1046/j.1468-2982.2001. 218240.x
- Reuter U, Goadsby PJ, Lanteri-Minet M, Wen S, Hours-Zesiger P, Ferrari MD, Klatt J (2018) Efficacy and tolerability of erenumab in patients with episodic migraine in whom two-to-four previous preventive treatments were unsuccessful: a randomised, double-blind, placebo-controlled, phase 3b study. Lancet 392(10161):2280–2287. https://doi.org/10.1016/ s0140-6736(18)32534-0
- Sadeghian H, Motiei-Langroudi R (2015) Comparison of Levetiracetam and sodium Valproate in migraine prophylaxis: A randomized placebocontrolled study. Ann Indian Acad Neurol 18(1):45–48. https://doi.org/ 10.4103/0972-2327.144290
- 86. Sakai F, Ozeki A, Skljarevski V (2020) Efficacy and safety of galcanezumab for prevention of migraine headache in Japanese patients with episodic migraine: A phase 2 randomized controlled clinical trial. Cephalalgia Reports 3. https://doi.org/10.1177/2515816320932573
- Sakai F, Suzuki N, Kim BK, Igarashi H, Hirata K, Takeshima T, Ning X, Shima T, Ishida M, Iba K, Kondo H, Koga N (2021) Efficacy and safety of fremanezumab for chronic migraine prevention: Multicenter, randomized, double-blind, placebo-controlled, parallel-group trial in Japanese and Korean patients. Headache 61(7):1092–1101. https://doi. org/10.1111/head.14169

- Sakai F, Suzuki N, Kim BK, Tatsuoka Y, Imai N, Ning X, Ishida M, Nagano K, Iba K, Kondo H, Koga N (2021) Efficacy and safety of fremanezumab for episodic migraine prevention: Multicenter, randomized, doubleblind, placebo-controlled, parallel-group trial in Japanese and Korean patients. Headache 61(7):1102–1111. https://doi.org/10.1111/head. 14178
- Sakai F, Takeshima T, Tatsuoka Y, Hirata K, Lenz R, Wang Y, Cheng S, Hirama T, Mikol DD (2019) A Randomized Phase 2 Study of Erenumab for the Prevention of Episodic Migraine in Japanese Adults. Headache 59(10):1731–1742. https://doi.org/10.1111/head.13652
- Sándor PS, Di Clemente L, Coppola G, Saenger U, Fumal A, Magis D, Seidel L, Agosti RM, Schoenen J (2005) Efficacy of coenzyme Q10 in migraine prophylaxis: a randomized controlled trial. Neurology 64(4):713–715. https://doi.org/10.1212/01.Wnl.0000151975.03598.Ed
- 91. Schoenen J, Jacquy J, Lenaerts M (1998) Effectiveness of high-dose riboflavin in migraine prophylaxis A randomized controlled trial. Neurology 50(2):466–470. https://doi.org/10.1212/wnl.50.2.466
- 92. Silberstein S, Diamond M, Hindiyeh NA, Biondi DM, Cady R, Hirman J, Allan B, Pederson S, Schaeffler B, Smith J (2020) Eptinezumab for the prevention of chronic migraine: Efficacy and safety through 24 weeks of treatment in the phase 3 PROMISE-2 (Prevention of migraine via intravenous ALD403 safety and efficacy-2) study. Journal of Headache and Pain 21 (1). https://doi.org/10.1186/s10194-020-01186-3
- Silberstein SD, Lipton RB, Dodick DW, Freitag FG, Ramadan N, Mathew N, Brandes JL, Bigal M, Saper J, Ascher S et al (2007) Efficacy and safety of topiramate for the treatment of chronic migraine: a randomized, double-blind, placebo-controlled trial. Headache 47(2):170–180. https://doi.org/10.1111/j.1526-4610.2006.00684.x
- 94. Silberstein SD, Hulihan J, Karim MR, Wu SC, Jordan D, Karvois D, Kamin M (2006) Efficacy and tolerability of topiramate 200 mg/d in the prevention of migraine with/without aura in adults: a randomized, placebo-controlled, double-blind, 12-week pilot study. Clin Ther 28(7):1002–1011. https://doi.org/10.1016/j.clinthera.2006.07.003
- Silberstein SD, Dodick DW, Bigal ME, Yeung PP, Goadsby PJ, Blankenbiller T, Grozinski-Wolff M, Yang R, Ma Y, Aycardi E (2017) Fremanezumab for the Preventive Treatment of Chronic Migraine. N Engl J Med 377(22):2113–2122. https://doi.org/10.1056/NEJMoa1709038
- Siniatchkin M, Gerber WD, Vein A (1998) Clinical efficacy and central mechanisms of cyclandelate in migraine: a double-blind placebocontrolled study. Funct Neurol 13(1):47–56
- Siniatchkin M, Andrasik F, Kropp P, Niederberger U, Strenge H, Averkina N, Lindner V, Stephani U, Gerber WD (2007) Central mechanisms of controlled-release metoprolol in migraine: a double-blind, placebocontrolled study. Cephalalgia 27(9):1024–1032. https://doi.org/10. 1111/j.1468-2982.2007.01377.x
- Skljarevski V, Oakes TM, Zhang Q, Ferguson MB, Martinez J, Camporeale A, Johnson KW, Shan Q, Carter J, Schacht A, Goadsby PJ, Dodick DW (2018) Effect of Different Doses of Galcanezumab vs Placebo for Episodic Migraine Prevention: A Randomized Clinical Trial. JAMA Neurol 75(2):187–193. https://doi.org/10.1001/jamaneurol.2017.3859
- Skljarevski V, Matharu M, Millen BA, Ossipov MH, Kim BK, Yang JY (2018) Efficacy and safety of galcanezumab for the prevention of episodic migraine: Results of the EVOLVE-2 Phase 3 randomized controlled clinical trial. Cephalalgia 38(8):1442–1454. https://doi.org/10.1177/03331 02418779543
- Stauffer VL, Dodick DW, Zhang Q, Carter JN, Ailani J, Conley RR (2018) Evaluation of Galcanezumab for the Prevention of Episodic Migraine: The EVOLVE-1 Randomized Clinical Trial. JAMA Neurol 75(9):1080–1088. https://doi.org/10.1001/jamaneurol.2018.1212
- 101. Storey JR, Calder CS, Hart DE, Potter DL (2001) Topiramate in migraine prevention: a double-blind, placebo-controlled study. Headache 41(10):968–975. https://doi.org/10.1046/j.1526-4610.2001.01190.x
- 102. Sun H, Dodick DW, Silberstein S, Goadsby PJ, Reuter U, Ashina M, Saper J, Cady R, Chon Y, Dietrich J, Lenz R (2016) Safety and efficacy of AMG 334 for prevention of episodic migraine: a randomised, double-blind, placebo-controlled, phase 2 trial. Lancet Neurol 15(4):382–390. https://doi.org/10.1016/s1474-4422(16)00019-3
- 103. Takeshima T, Sakai F, Hirata K, Imai N, Matsumori Y, Yoshida R, Peng C, Cheng S, Mikol DD (2021) Erenumab treatment for migraine prevention in Japanese patients: Efficacy and safety results from a Phase

3, randomized, double-blind, placebo-controlled study. Headache 61(6):927–935. https://doi.org/10.1111/head.14138

- 104. Tepper S, Ashina M, Reuter U, Brandes JL, Doležil D, Silberstein S, Winner P, Leonardi D, Mikol D, Lenz R (2017) Safety and efficacy of erenumab for preventive treatment of chronic migraine: a randomised, double-blind, placebo-controlled phase 2 trial. Lancet Neurol 16(6):425–434. https://doi.org/10.1016/s1474-4422(17)30083-2
- Di Trapani G, Mei D, Marra C, Mazza S, Capuano A (2000) Gabapentin in the prophylaxis of migraine: a double-blind randomized placebocontrolled study. Clin Ter 151(3):145–148
- Vahedi K, Taupin P, Djomby R, El-Amrani M, Lutz G, Filipetti V, Landais P, Massiou H, Bousser MG (2002) Efficacy and tolerability of acetazolamide in migraine prophylaxis: a randomised placebo-controlled trial. J Neurol 249(2):206–211. https://doi.org/10.1007/pl00007866
- 107. Wang SJ, Roxas AA, Jr., Saravia B, Kim BK, Chowdhury D, Riachi N, Tai MS, Tanprawate S, Ngoc TT, Zhao YJ, Mikol DD, Pandhi S, Wen S, Mondal S, Tenenbaum N, Hours-Zesiger P (2021) Randomised, controlled trial of erenumab for the prevention of episodic migraine in patients from Asia, the Middle East, and Latin America: The EMPOwER study. Cephalalgia:3331024211024160. https://doi.org/10.1177/03331024211024160
- Swerts DB, Benedetti F, Peres MFP (2021) Different routes of administration in chronic migraine prevention lead to different placebo responses: a meta-analysis. Pain. https://doi.org/10.1097/j.pain.00000 00000002365
- de Craen AJ, Tijssen JG, de Gans J, Kleijnen J (2000) Placebo effect in the acute treatment of migraine: subcutaneous placebos are better than oral placebos. J Neurol 247(3):183–188. https://doi.org/10.1007/s0041 50050560
- 110. Evers AWM, Colloca L, Blease C, Annoni M, Atlas LY, Benedetti F, Bingel U, Büchel C, Carvalho C, Colagiuri B, Crum AJ, Enck P, Gaab J, Geers AL, Howick J, Jensen KB, Kirsch I, Meissner K, Napadow V, Peerdeman KJ, Raz A, Rief W, Vase L, Wager TD, Wampold BE, Weimer K, Wiech K, Kaptchuk TJ, Klinger R, Kelley JM (2018) Implications of Placebo and Nocebo Effects for Clinical Practice: Expert Consensus. Psychother Psychosom 87(4):204–210. https://doi.org/10.1159/000490354
- 111. Schwartz NA, Turturro MA, Istvan DJ, Larkin GL (2000) Patients' perceptions of route of nonsteroidal anti-inflammatory drug administration and its effect on analgesia. Acad Emerg Med 7(8):857–861. https://doi. org/10.1111/j.1553-2712.2000.tb02061.x
- 112. Abhishek A, Doherty M (2013) Mechanisms of the placebo response in pain in osteoarthritis. Osteoarthritis Cartilage 21(9):1229–1235. https:// doi.org/10.1016/j.joca.2013.04.018
- 113. Doherty M, Dieppe P (2009) The "placebo" response in osteoarthritis and its implications for clinical practice. Osteoarthritis Cartilage 17(10):1255–1262. https://doi.org/10.1016/j.joca.2009.03.023
- Johnsen TJ, Friborg O (2015) The effects of cognitive behavioral therapy as an anti-depressive treatment is falling: A meta-analysis. Psychol Bull 141(4):747–768. https://doi.org/10.1037/bul0000015
- 115. Forbes RB, McCarron M, Cardwell CR (2020) Efficacy and Contextual (Placebo) Effects of CGRP Antibodies for Migraine: Systematic Review and Meta-analysis. Headache 60(8):1542–1557. https://doi.org/10.1111/ head.13907
- Kasper S, Dold M (2015) Factors contributing to the increasing placebo response in antidepressant trials. World Psychiatry 14(3):304–306. https://doi.org/10.1002/wps.20245
- 117. Enck P, Klosterhalfen S, Weimer K, Horing B, Zipfel S (2011) The placebo response in clinical trials: more questions than answers. Philos Trans R Soc Lond B Biol Sci 366(1572):1889–1895. https://doi.org/10.1098/rstb. 2010.0384
- 118. Sanders AE, Slade GD, Fillingim RB, Ohrbach R, Arbes SJ Jr, Tchivileva IE (2020) Effect of Treatment Expectation on Placebo Response and Analgesic Efficacy: A Secondary Aim in a Randomized Clinical Trial. JAMA Netw Open 3(4):e202907–e202907. https://doi.org/10.1001/jaman etworkopen.2020.2907
- 119. Alpuente A, Gallardo VJ, Caronna E, Torres-Ferrus M, Pozo-Rosich P (2021) In search of a gold standard patient-reported outcome measure to use in the evaluation and treatment-decision making in migraine prevention. A real-world evidence study. J Headache Pain 22(1):151. https://doi.org/10.1186/s10194-021-01366-9
- Tassorelli C, Diener HC, Dodick DW, Silberstein SD, Lipton RB, Ashina M, Becker WJ, Ferrari MD, Goadsby PJ, Pozo-Rosich P, Wang SJ (2018)

Guidelines of the International Headache Society for controlled trials of preventive treatment of chronic migraine in adults. Cephalalgia 38(5):815–832. https://doi.org/10.1177/0333102418758283

- 121. Enck P, Klosterhalfen S (2019) Placebos and the Placebo Effect in Drug Trials. Handb Exp Pharmacol 260:399–431. https://doi.org/10.1007/164_ 2019_269
- 122. Silverman RK, Ivanova A, Fine J (2018) Sequential parallel comparison design with binary and time-to-event outcomes. Stat Med 37(9):1454–1466. https://doi.org/10.1002/sim.7635
- 123. Smith EA, Horan WP, Demolle D, Schueler P, Fu DJ, Anderson AE, Geraci J, Butlen-Ducuing F, Link J, Khin NA, Morlock R, Alphs LD (2022) Using Artificial Intelligence-based Methods to Address the Placebo Response in Clinical Trials. Innov Clin Neurosci 19(1–3):60–70
- 124. Biamonte J, Bergholm V, Christensen A, Schuld M (2017) Quantum machine learning. Nature 549(7671):195–202. https://doi.org/10.1038/ nature23474
- 125. Jiang Y, Ni W (2020) Performance of unanchored matching-adjusted indirect comparison (MAIC) for the evidence synthesis of single-arm trials with time-to-event outcomes. BMC Med Res Methodol 20:241. https://doi.org/10.1186/s12874-020-01124-6
- 126. Li Y, Huang J, He Y, Yang J, Lv Y, Liu H, Liang L, Li H, Zheng Q, Li L (2019) The Impact of Placebo Response Rates on Clinical Trial Outcome: A Systematic Review and Meta-Analysis of Antidepressants in Children and Adolescents with Major Depressive Disorder. J Child Adolesc Psychopharmacol 29(9):712–720. https://doi.org/10.1089/cap.2019.0022
- Bacchetti P, McCulloch CE, Segal MR (2008) Simple, defensible sample sizes based on cost efficiency. Biometrics 64(2):577–585. https://doi. org/10.1111/j.1541-0420.2008.01004_1.x. (discussion 586-594)
- 128. Augustine EF, Adams HR, Mink JW (2013) Clinical trials in rare disease: challenges and opportunities. J Child Neurol 28(9):1142–1150. https:// doi.org/10.1177/0883073813495959
- 129. Bystad M, Bystad C, Wynn R (2015) How can placebo effects best be applied in clinical practice? A narrative review. Psychol Res Behav Manag 8:41–45. https://doi.org/10.2147/prbm.S75670
- Bostick NA, Sade R, Levine MA, Stewart D (2008) Placebo use in clinical practice: report of the American Medical Association Council on Ethical and Judicial Affairs. J Clin Ethics 19(1):58
- 131. Benedetti F, Amanzio M (2011) The placebo response: how words and rituals change the patient's brain. Patient Educ Couns 84(3):413–419
- 132. Kaptchuk TJ (2011) Placebo studies and ritual theory: a comparative analysis of Navajo, acupuncture and biomedical healing. Philos Trans R Soc B Biol Sci 366(1572):1849–1858
- Feldman AM (2013) Publishing "Invisible" and "Abandoned" clinical trials: a commitment for CTS. Clin Transl Sci 6(4):251–253. https://doi.org/10. 1111/cts.12087

Publisher's Note

Springer Nature remains neutral with regard to jurisdictional claims in published maps and institutional affiliations.

Ready to submit your research? Choose BMC and benefit from:

- fast, convenient online submission
- thorough peer review by experienced researchers in your field
- rapid publication on acceptance
- support for research data, including large and complex data types
- gold Open Access which fosters wider collaboration and increased citations
- maximum visibility for your research: over 100M website views per year

At BMC, research is always in progress.

Learn more biomedcentral.com/submissions

